

The Big Picture

- Chapter 13: The cost of production
- Now, we will look at firm's revenue
  But revenue depends on market structure
- . Competitive market (this chapter)
- 2. Monopoly (chapter 15)
- 3. Monopolistic Competition (chapter 16)
- 4. Oligopoly (chapter 17)
  - Are there other types of markets? Yes, not now

### **Competitive Market Experiment**

- 2 students form a group, each group will be either Ace group or Beta group
- Ace groups each have 44 Black (Green) stickers, 9 Purple (Red) stickers
- Beta groups each have 6 Black (Green) stickers, 41 Purple (Red) stickers
- Earnings Table (A or B) is provided

### **Competitive Market Experiment**

- In round 1, you may only trade with "the other group" (1A with 1B, 2A with 2B, etc.)
- In round 2, you may walk around bargain and trade with any group you like
- Record your trade and "current" portfolio on the record sheet after each trade
- NOTE: Please double-check your trade with the other group---you will earn ZERO points if they don't match!!!

### In this chapter, look for the answers to these questions:

- What is a perfectly competitive market?
- What is marginal revenue? How is it related to total and average revenue?
- How does a competitive firm determine the quantity that maximizes profits?
- When might a competitive firm shut down in the short run? Exit the market in the long run?
- What does the market supply curve look like in the short run? In the long run?

### **Introduction: A Scenario**


- Three years after graduating, you run your own business.
- You must decide how much to produce, what price to charge, how many workers to hire, etc.
- What factors should affect these decisions?
  - Your costs (studied in preceding chapter)
  - How much competition you face
- We begin by studying the behavior of firms in perfectly competitive markets.

### **Characteristics of Perfect Competition**

Perfect Competition: There are Perfect Substitutes (if don't buy from you, can buy from her instead)

This is typically resulted from:

- 1. Many buyers and many sellers.
- 2. The goods offered for sale are largely the same.
- 3. Firms can freely enter or exit the market.
  - Because of 1 & 2, each buyer and seller is a "price taker" - takes the price as given.



	ting	ING <b>1</b> <i>TR, AR, M</i> the empty sp		ne table.
Q	Р	TR	AR	MR
0	\$10		n/a	///////////////////////////////////////
1	\$10		\$10	
2	\$10			
3	\$10			
4	\$10	\$40		\$10
5	\$10	\$50		

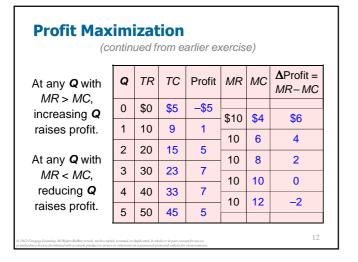
ACTIVE LEARNING <b>1</b> Answers Fill in the empty spaces of the table.											
	Q	Р	$TR = \mathbf{P} \times \mathbf{Q}$		AR = -	TR <b>Q</b>	$MR = \frac{\Delta TR}{\Delta Q}$				
	0	\$10	\$0		n/a		\$10				
	1	\$10		\$10	\$10		\$10				
	2	\$10	$\mathbf{F}$	Notice MR =		Ϋ́	\$10				
	3	\$10		\$30	\$10		\$10				
	4	\$10	\$40		\$10		\$10				
	5	\$10 -	\$50		\$10						
© 2012 Compage Learning. All Bights Reserved. May not be capied, scanned, or duplicated, in whole or in part, except for use as permitted in a license distributed with a certain product or service or otherwise on a password-protected webvite/or classroom use.											

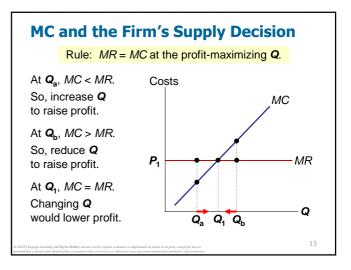
### *MR* = *P* for a Competitive Firm A competitive firm can keep increasing its output without affecting the market price. So, each one-unit increase in Q causes revenue to rise by P, i.e., MR = P. MR = P is only true for firms in competitive markets. 10

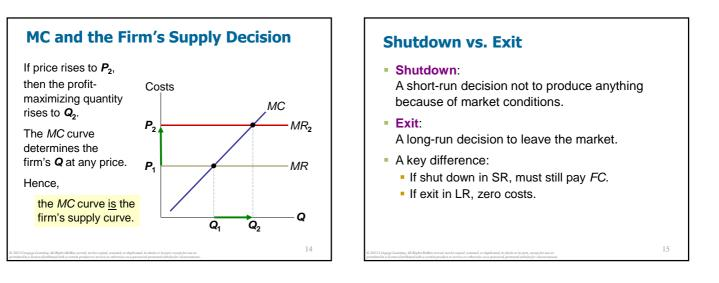
### **Profit Maximization**

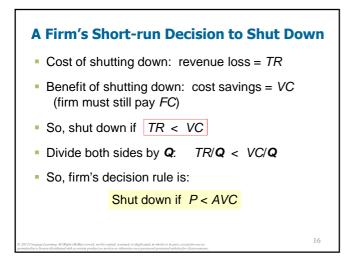
- What Q maximizes the firm's profit?
- To find the answer, "think at the margin." If increase **Q** by one unit, revenue rises by MR, cost rises by MC.
- If MR > MC, then increase Q to raise profit.
- If MR < MC, then reduce Q to raise profit.</p>

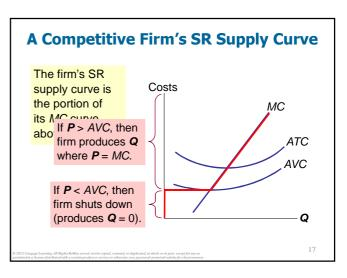
11











19

### The Irrelevance of Sunk Costs

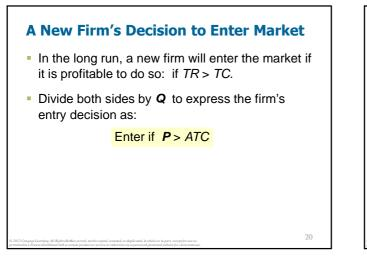
- Sunk cost: a cost that has already been committed and cannot be recovered
- Sunk costs should be irrelevant to decisions; you must pay them regardless of your choice.
- FC is a sunk cost: The firm must pay its fixed costs whether it produces or shuts down.
- So, *FC* should not matter in the decision to shut down.

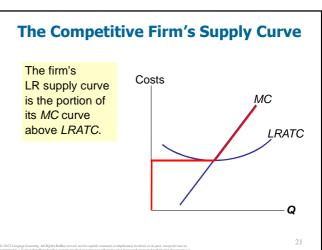
18

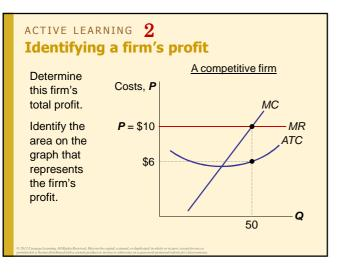
### A Firm's Long-Run Decision to Exit

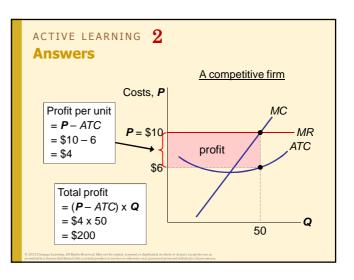
- Cost of exiting the market: revenue loss = TR
- Benefit of exiting the market: cost savings = TC (zero FC in the long run)
- So, firm exits if TR < TC
- Divide both sides by **Q** to write the firm's decision rule as:

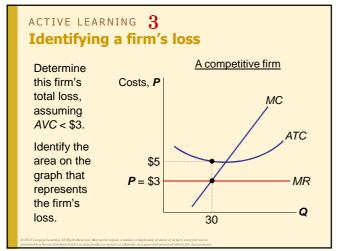
Exit if **P** < ATC

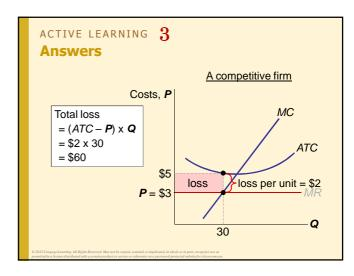






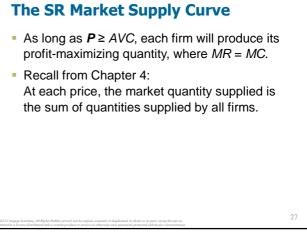


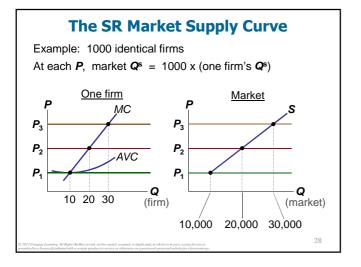


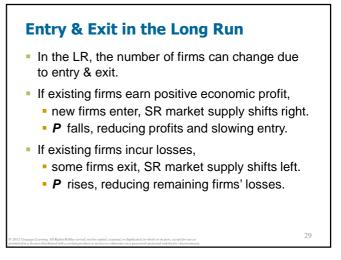


# Market Supply: Assumptions 1) All existing firms and potential entrants have identical costs. 2) Each firm's costs do not change as other firms enter or exit the market. 3) The number of firms in the market is fixed in the short run (due to fixed costs) variable in the long run (due to free entry and exit)

26









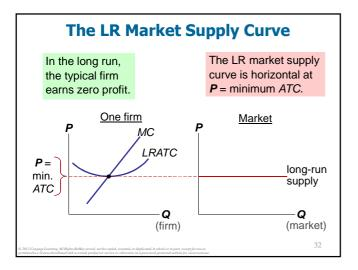
- Long-run equilibrium: The process of entry or exit is complete remaining firms earn zero economic profit.
- Zero economic profit occurs when P = ATC.
- Since firms produce where P = MR = MC, the zero-profit condition is P = MC = ATC.
- Recall that MC intersects ATC at minimum ATC.

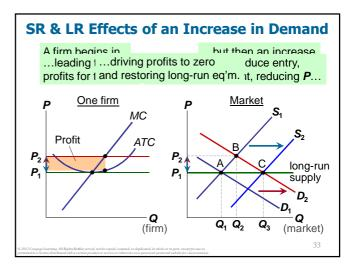
30

• Hence, in the long run, **P** = minimum ATC.

### Why Do Firms Stay in Business if Profit = 0?

- Recall, economic profit is revenue minus <u>all</u> costs, including implicit costs like the opportunity cost of the owner's time and money.
- In the zero-profit equilibrium,
  - firms earn enough revenue to cover these costs
  - accounting profit is positive





## Why the LR Supply Curve Might Slope Upward The LR market supply curve is horizontal if 1) all firms have identical costs, and

- 2) costs do not change as other firms enter or exit the market.
- If either of these assumptions is not true, then LR supply curve slopes upward.

### 1) Firms Have Different Costs

- As **P** rises, firms with lower costs enter the market before those with higher costs.
- Further increases in *P* make it worthwhile for higher-cost firms to enter the market, which increases market quantity supplied.
- Hence, LR market supply curve slopes upward.
- At any **P**,

34

- For the marginal firm,
   *P* = minimum ATC and profit = 0.
- For lower-cost firms, profit > 0.

### 2) Costs Rise as Firms Enter the Market

- In some industries, the supply of a key input is limited (e.g., amount of land suitable for farming is fixed).
- The entry of new firms increases demand for this input, causing its price to rise.
- This increases all firms' costs.
- Hence, an increase in *P* is required to increase the market quantity supplied, so the supply curve is upward-sloping.

36

### CONCLUSION:

### The Efficiency of a Competitive Market

P = MR

- Profit-maximization: MC = MR
- Perfect competition:
- So, in the competitive eq'm: P = MC
- Recall, *MC* is cost of producing the marginal unit.
   *P* is value to buyers of the marginal unit.
- So, the competitive eq'm is efficient, maximizes total surplus.
- In the next chapter, monopoly: pricing and production decisions, deadweight loss, regulation.

### SUMMARY

- For a firm in a perfectly competitive market, price = marginal revenue = average revenue.
- If *P* > *AVC*, a firm maximizes profit by producing the quantity where *MR* = *MC*. If *P* < *AVC*, a firm will shut down in the short run.
- If *P* < *ATC*, a firm will exit in the long run.
- In the short run, entry is not possible, and an increase in demand increases firms' profits.
- With free entry and exit, profits = 0 in the long run, and *P* = minimum *ATC*.

### **Perfect Competition**

- Products are Perfect Substitutes
- Result: Price Taking
- P = MR = MC
- SR: Will operate if P > AVC (FC is sunk)
- LR: Will operate at P = ATC
  Firms enter if P > ATC; exit if P < ATC</li>
- Homework: Mankiw, Ch.14, pp. 296-298, Problem 1, 4, 5, 10, 11, 12.

