Level-k Reasoning 多層次思考

Joseph Tao-yi Wang (王道一) Lecture 8, EE-BGT

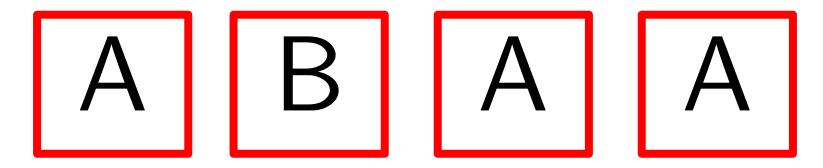
Outline

- ▶ Introduction: Initial Deviations from MSE
 - ▶ Hide-and-Seek: Crawford & Iriberri (AER07)
 - ▶ Initial Joker Effect: Re-assess O'Neil (1987)
- Simultaneous Dominant Solvable Games
 - ▶ Price competition: Capra et al (IER 2002)
 - ▶ Traveler's dilemma: Capra et al (AER 1999)
 - ▶ p-BC game: Nagel (AER 95), CHW (AER 98)
- ▶ Level-k Theory:
 - ▶ Stahl-Wilson (GEB1995), CGCB (ECMA2001)
 - Costa-Gomes & Crawford (AER 2006)

- ▶ RTH: Rubinstein & Tversky (1993); Rubinstein, Tversky, & Heller (1996); Rubinstein (1998,1999)
- Your opponent has hidden a prize in one of four boxes arranged in a row.
- The boxes are marked as shown below: A, B, A, A. (Non-neutral Location Framing!)

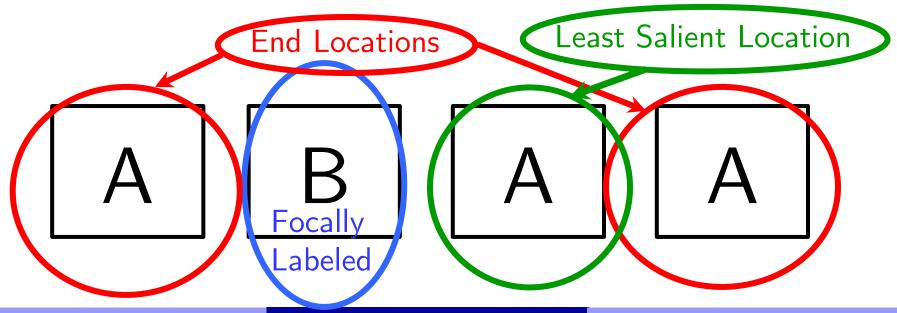


- ▶ RTH (Continued):
- Your goal is, of course, to find the prize.
- ▶ His goal is that you will not find it.
- You are allowed to open only one box.
- Which box are you going to open?



- ▶ Folk Theory: "...in Lake Wobegon, the correct answer is usually 'c'."
 - ▶ Garrison Keillor (1997) on multiple-choice tests
- Comment on the poisoning of the Ukrainian presidential candidate (later president):
- Any government wanting to kill an opponent ...would not try it at a meeting with government officials."
 - Viktor Yushchenko, quoted in Chivers (2004)

- B is distinguished by its label
- ▶ The two end A may be inherently salient
 - ▶ This gives the central A location its own brand of uniqueness as the least salient location

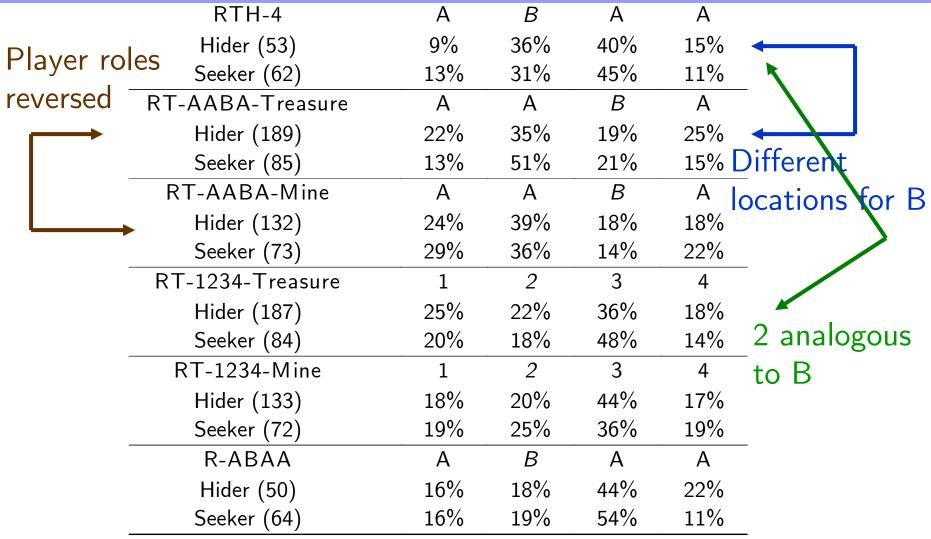


- RTH's game has a unique equilibrium, in which both players randomize uniformly
- Expected payoffs: Hider 3/4, Seeker 1/4

| Hider/Seeker | A | В | A | A |
|--------------|------|------|------|------|
| A | 0, 1 | 1, 0 | 1, 0 | 1, 0 |
| В | 1, 0 | 0, 1 | 1, 0 | 1, 0 |
| A | 1, 0 | 1, 0 | 0, 1 | 1, 0 |
| A | 1, 0 | 1, 0 | 1, 0 | 0, 1 |

- ▶ All Treatments in RTH:
 - ▶ Baseline: ABAA (Treasure Treatment)
- Variants:
 - ▶ Left-Right Reverse: AABA
 - ▶ Labeling: 1234 (2 is like B, 3 is like central A)
- Mine Treatments
 - Hider hides a mine in 1 location, and Seeker wants to avoid the mine (payoffs reversed)
 - mine hiders = seekers, mine seekers = hiders

Hide-and-Seek Games: RTH Results



Hide-and-Seek Games: RTH Results

| RTH-4 | Α | В | Α | Α |
|---|------------------------|------------------------|------------------------|------------------------|
| Hider (53) | 9% | 36% | 40% | 15% |
| Seeker (62) | 13% | 31% | 45% | 11% |
| RT-AABA-Treasure | Α | Α | В | Α |
| Hider (189) | 22% | 35% | 19% | 25% |
| Seeker (85) | 13% | 51% | 21% | 15% |
| RT-AABA-Mine | Α | A | В | Α |
| Hider (132) | 24% | 39% | 18% | 18% |
| Seeker (73) | 29% | 36% | 14% | 22% |
| RT-1234-Treasure | 1 | 2 | 3 | 4 |
| | | | | |
| Hider (187) | 25% | 22% | 36% | 18% |
| Hider (187) Seeker (84) | 25% 20% | 22% 18% | 36% 48% | 18% 14% |
| , | | |) | |
| Seeker (84) | 20% | 18% | 48% | 14% |
| Seeker (84) RT-1234-Mine | 20% | 18% | 48% | 14% 4 |
| Seeker (84) RT-1234-Mine Hider (133) | 20% 1 18% | 18% 2 20% | 48% 3 44% | 14% 4 17% |
| Seeker (84) RT-1234-Mine Hider (133) Seeker (72) | 20% 1 18% 19% | 18% 2 20% 25% | 48% 3 44% 36% | 14% 4 17% 19% |

Stylized facts

Hide-and-Seek Games: RTH Results

- Can pool data since no significant differences for Seekers (p = 0.48) or Hiders (p = 0.16)
 - Chi-square Test across 6 different Treatments

| Role | A | В | A | Α |
|-----------------|--------|--------|--------|--------|
| Hiders (n=624) | 21.63% | 21.15% | 36.54% | 20.67% |
| Seekers (n=560) | 18.21% | 20.54% | 45.89% | 15.36% |

Hide-and-Seek Games: Stylized Facts

- ► Central A (or 3) is most prevalent for both Hiders and Seekers
- Central A is even more prevalent for Seekers (or Hiders in Mine treatments)
 - Hence, Seekers do better than in equilibrium!
- Shouldn't Hiders realize that Seekers will be just as tempted to look there?
 - ▶ RTH: "The finding that both choosers and guessers selected the least salient alternative suggests little or no strategic thinking."

Hide-and-Seek Games: Stylized Facts

- Can a strategic theory explain this?
 - ▶ Heterogeneous population with substantial frequencies of L2 and L3 as well as L1 (estimated 19% L1, 32% L2, 24% L3, 25% L4) can reproduce the stylized facts
- More on Level-k later...
 - Let us first see more evidence in DS Games...

Simultaneous Dominant Solvable Games

- Initial Response vs. Equilibration
- Price Competition
 - ▶ Capra, Goeree, Gomez and Holt (IER 2002)
- ▶ Traveler's Dilemma
 - ▶ Capra, Goeree, Gomez and Holt (AER 1999)
- ▶ p -Beauty Contest
 - ▶ Nagel (AER 1995)
 - ▶ Camerer, Ho, Weigelt (AER 1998)

Price Competition

- ▶ Capra, Goeree, Gomez & Holt (IER 2002)
 - ▶ Two firms pick prices p_1 & p_2 from \$0.60-\$1.60
 - ▶ Both get $(1 + \alpha)^* p_1 / 2$ if tied
- ▶ But if $p_1 < p_2$:
 - ▶ Low-price firm gets $(1 \times p_1)$
 - Other firm gets $(\alpha \times p_1)$
- α = responsiveness to best price (=0.2/0.8)
 - $\triangleright \alpha \rightarrow 1$: Meet-or-release (low price guarantees)
 - ho α < 1: Bertrand competition predicts lowest price

Price Competition: Data

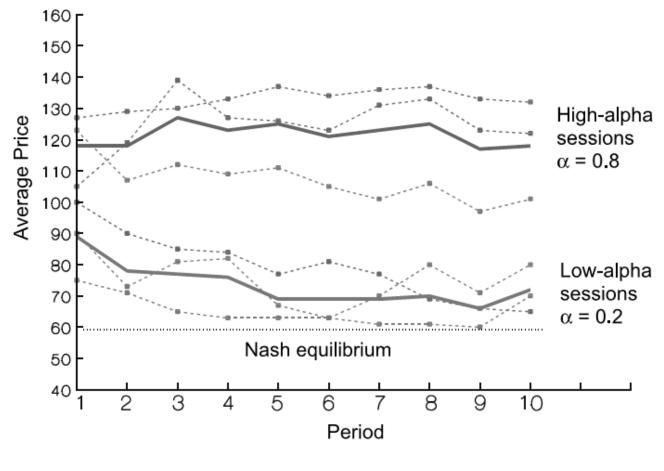


Figure 5

AVERAGE PRICES BY SESSION (DASHED LINES) AND TREATMENT (DARK LINE)

Price Competition: Simulation

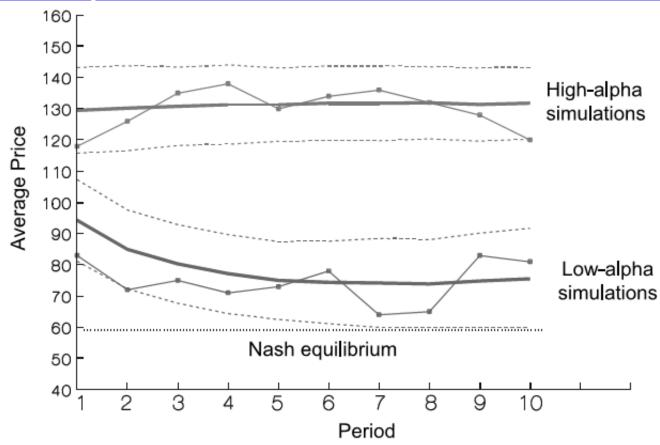


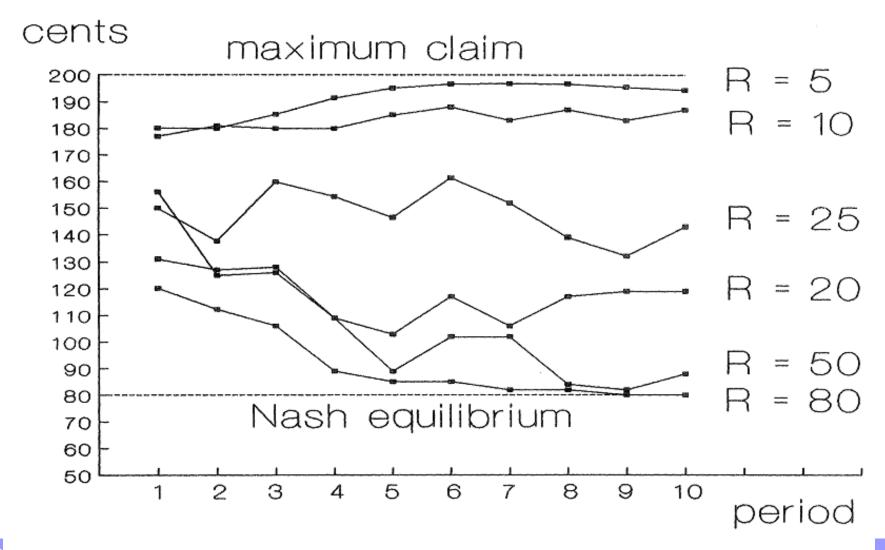
Figure 4

simulated average prices obtained from 1000 simulations (dark lines) ± 2 standard deviation (dotted lines) and a typical run (lines connecting squares)

Traveler's Dilemma

- ▶ Capra, Goeree, Gomez & Holt (AER 1999)
 - ▶ Two travelers state claim p_1 and p_2 : 80-200
 - ▶ Airline awards both the minimum claim, but
 - Reward R to the one who stated the lower claim
 - Penalize the other by R
- ▶ Unique NE: race to the bottom
 - → lowest claim
 - ▶ Like price competition game or *p*-beauty contest

Traveler's Dilemma: Data



202

- ▶ Each of N players choose x_i from [0,100]
 - ▶ 每人選擇0到100之間的數字,希望最接近「所有數字平均乘以p倍」
- ▶ Target is $p \times (\text{average of } x_i)$
- ightharpoonup Closest x_i wins fixed prize
- ▶ For p = 2/3,
- ▶ (67,100] violates 1st order dominance
 - ▶ 選擇67-100的人是選擇(一階的)劣勢策略
- lacksquare (45, 67] obeys 1 step (not 2) of dominance
 - ▶ 選擇45-67的人是選擇除去一階劣勢策略後剩下的(二階)劣勢策略
- ▶ 1st Experiment (最早的實驗): Nagel (AER 1995)

Figure 1A of Nagel (AER 1995): p = 1/2

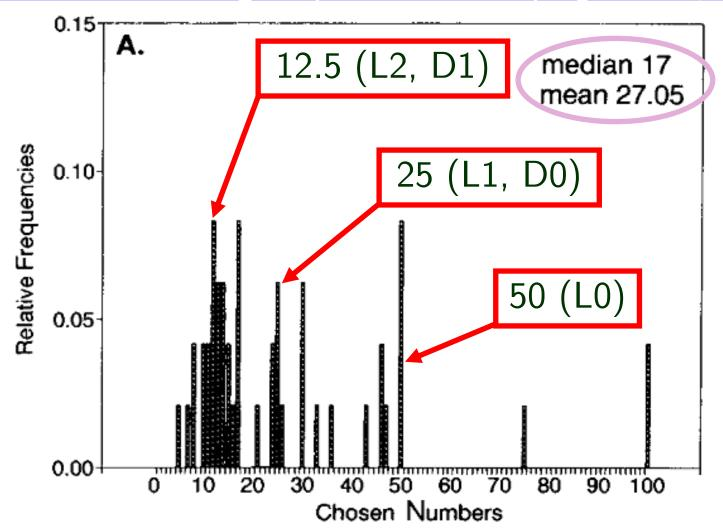
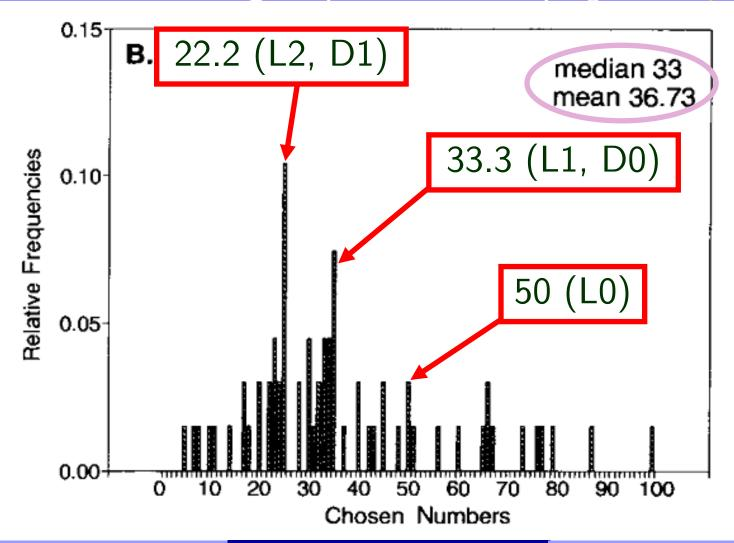


Figure 1B of Nagel (AER 1995): $p = \frac{2}{3}$



- ▶ Named after Keynes, General Theory (1936)
- "...professional investment may be likened to those newspaper competitions in which the competitors have to pick out the six prettiest faces from a hundred photographs,

(專業投資好比報紙上的選美比賽,要從上百張照片挑出最漂亮的六張)

- the prize being awarded to the competitor whose choice most nearly corresponds to the average preferences of the competitors as a whole..."
 - ▶ (目標是選擇最接近「平均參賽者會選到的照片」)

- It is not a case of choosing those [faces] that, to the best of one 's judgment, are really the prettiest,
 - ▶ 「這不是要挑每個人各自認為最漂亮的[臉蛋],
- nor even those that average opinion genuinely thinks the prettiest.
 - ▶ 更不是要挑大家公認最漂亮的。
- We have reached the third degree where we devote our intelligences to...
 - ▶ 我們已經想到第三層去,

- Anticipating what average opinion expects the average opinion to be.
 - ▶ 努力預測一般人心目中認為大家公認最漂亮的會是誰。
- And there are some, I believe, who practice the fourth, fifth and higher degrees."
 - ▶ 而且我相信有些人還可以想到第四層、第五層或更高。」
 - ▶ Keynes (凱因斯, 1936, p.156)
- ▶ Follow-up Studies (後續研究)
 - ▶ Camerer, Ho and Weigelt (AER 1998)

Camerer, Ho & Weigelt (AER 1998): Design

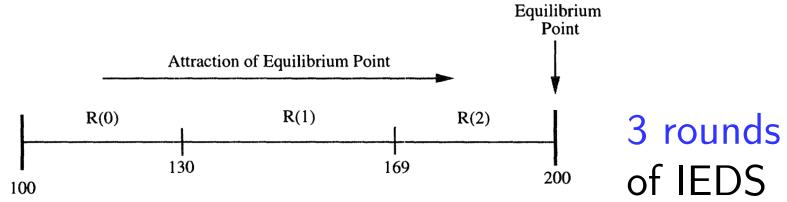


FIGURE 1A. A FINITE-THRESHOLD GAME, FT(n) = ([100, 200], 1.3, n)




FIGURE 1B. AN INFINITE-THRESHOLD GAME, IT(n) = ([0, 100], 0.7, n)

Camerer, Ho & Weigelt (AER 1998): Design

TABLE 1—THE EXPERIMENTAL DESIGN

實驗設計

Group size

每組人數: 3 vs. 7

先做有限次 再做無限次 (刪劣勢策略)

$$FT(1.3, 3) \rightarrow IT(0.7, 3)$$
 $FT(1.3, 7) \rightarrow IT(0.7, 7)$ (7 groups) $FT(1.1, 3) \rightarrow IT(0.9, 3)$ (7 groups) $FT(1.1, 7) \rightarrow IT(0.9, 7)$ (7 groups) (7 groups)

Finite → Infinite

$$FT(1.3, 7) \rightarrow IT(0.7, 7)$$

(7 groups)
 $FT(1.1, 7) \rightarrow IT(0.9, 7)$
(7 groups)

先做無限次 再做有限次

Infinite
$$\rightarrow$$
 Finite

 $IT(0.7, 3) \rightarrow FT(1.3, 3) \\
(7 \text{ groups}) \\
IT(0.9, 3) \rightarrow FT(1.1, 3) \\
(6 \text{ groups}) \\
(7 \text{ groups}) \\
(8 \text{ groups}) \\
(9 \text{ groups}) \\
(10 \text{ groups}) \\
(11 \text{ groups}) \\
(11 \text{ groups}) \\
(12 \text{ groups}) \\
(13 \text{ groups}) \\
(14 \text{ groups}) \\
(15 \text{ groups}) \\
(16 \text{ groups}) \\
(17 \text{ groups}) \\
(18 \text{ groups}) \\
(19 \text{ groups}) \\$

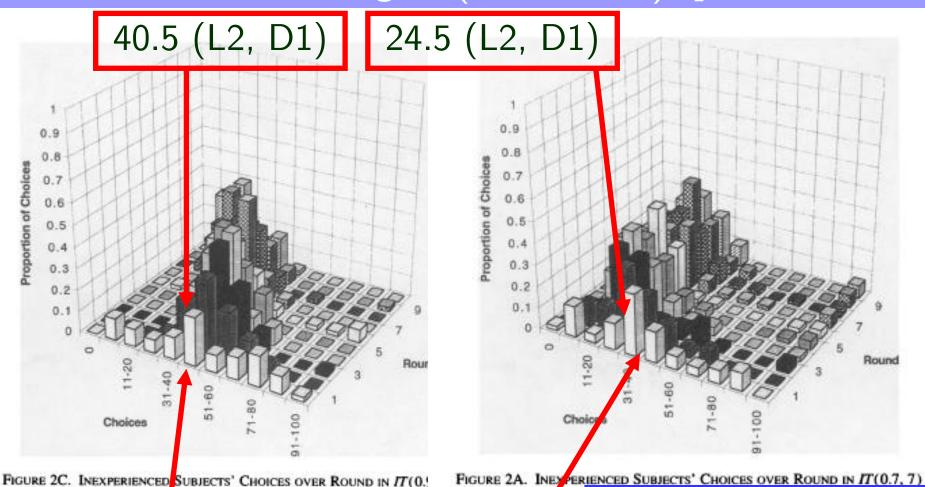
Camerer, Ho and Weigelt (AER 1998)

RESULT 1:

- ▶ First-period choices are far from equilibrium, and centered near the interval midpoint.
- Choices converge toward the equilibrium point over time.

▶ Baseline: IT(0.9,7) and IT(0.7, 7)

Camerer, Ho and Weigelt (AER 1998): $p{=}0.9$ vs. 0.7



2023/4/18

45 (L1, D0)

Level-k Reasoning

35 (L1, D0)

Joseph Tao-yi Wang

"p=0.7" closer to 0

Camerer, Ho and Weigelt (AER 1998)

▶ IT(0.9,7) vs. IT(0.7, 7)

RESULT 2:

- On average, choices are closer to equilibrium
- for games with finite thresholds, and
- for games with p further from 1.

▶ Infinite vs. Finite...

Camerer, Ho and Weigelt (1998): FT vs. IT

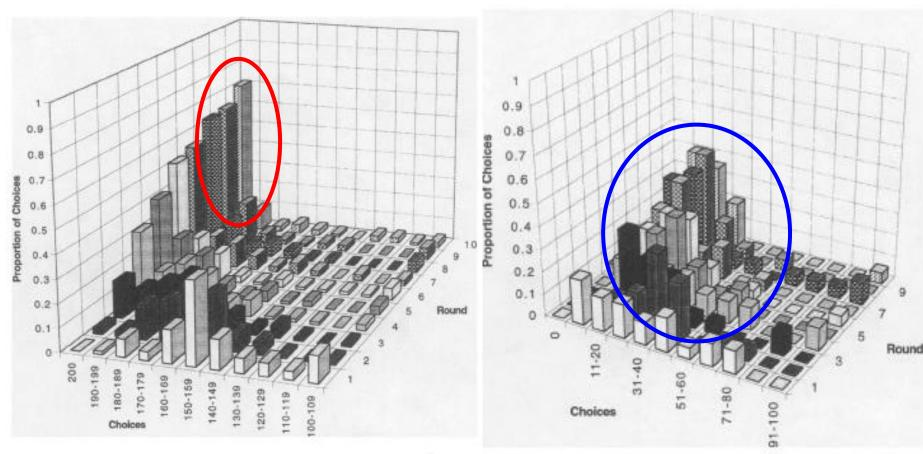
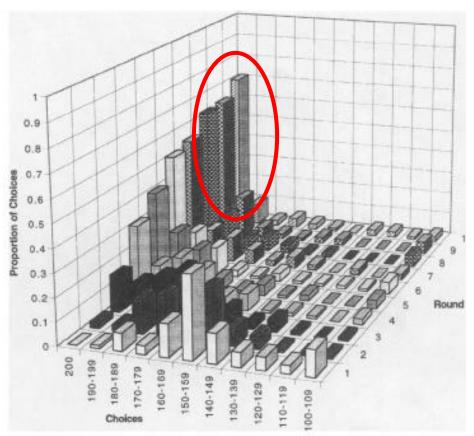


FIGURE 3A. CHOICES OVER ROUND IN FT GAMES PLAYED BY 3-PERSON GROUPS

FT closer to Equilibrium

URE 2E. INEXPERIENCED SUBJECTS' CHOICES OVER ROUND IN IT(0.7, 3)

Camerer, Ho and Weigelt (1998): FT 3 vs. 7



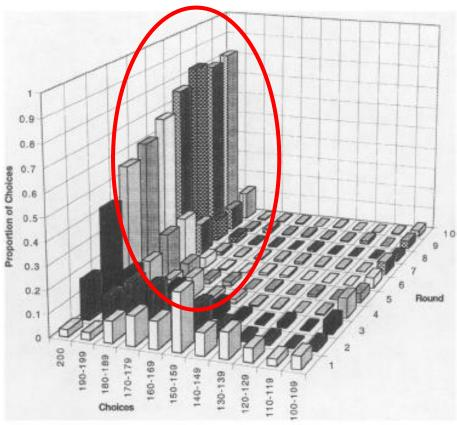


FIGURE 3A. CHOICES OVER ROUND IN FT GAMES PLAYED BY 3-PERSON GROUPS

FIGURE 3B. CHOICES OVER ROUND IN FT GAMES PLAYED BY 7-PERSON GROUPS

7-group closer than 3-group

Camerer, Ho and Weigelt (AER 1998)

RESULT 3:

- Choices are closer to equilibrium
- for large (7-person) groups than for small (3-person) groups.

▶ More on 7-group vs. 3-group...

Camerer, Ho and Weigelt (1998): IT 3 vs. 7

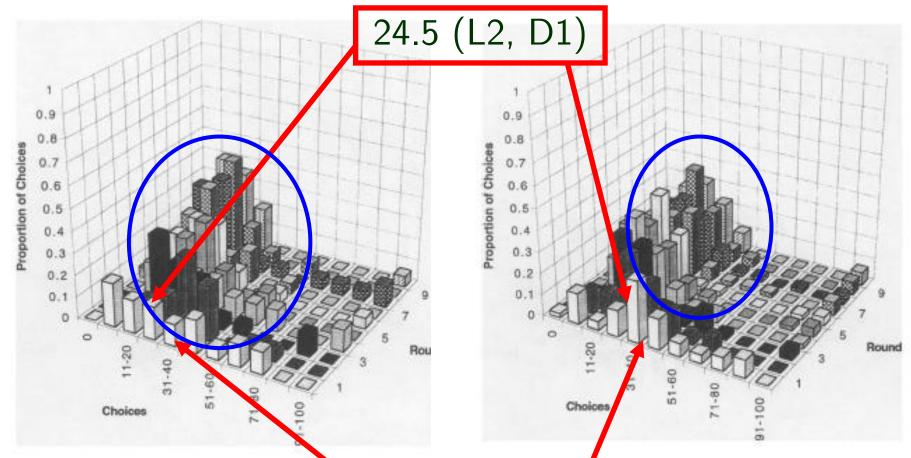


FIGURE 2E. INEXPERIENCED SUBJECTS' CHOICES OVER ROUND IN IT (0

FIGURE 2A. INEXPERENCED SUBJECTS' CHOICES OVER ROUND IN IT (0.7.7)

35 (L1, D0)

p = 0.7

Camerer, Ho and Weigelt (1998): IT 7 vs. 3

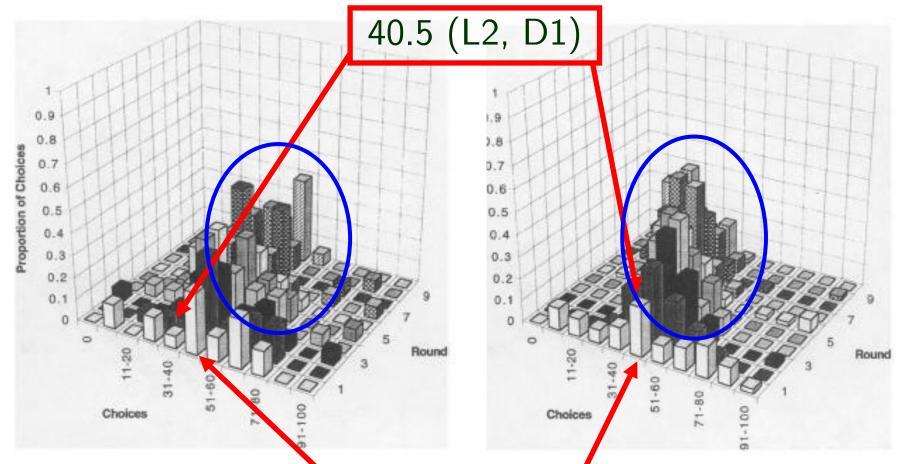


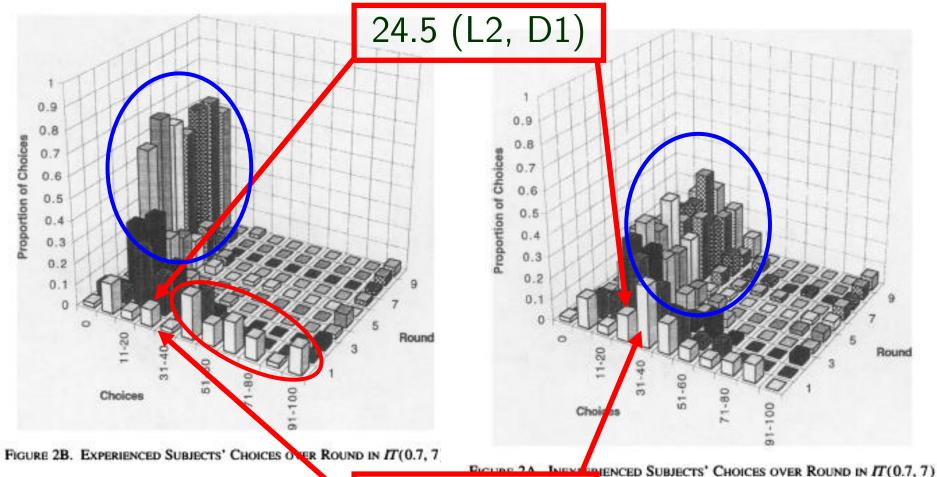
Figure 2G. Inexperienced Subjects' Choices over Reund in T(0.9, 3) 12C. Exemplified Subjects' Choices over Reund in T(0.9, 7) 45 (L1, D0) p=0.

Camerer, Ho and Weigelt (AER 1998)

RESULT 4:

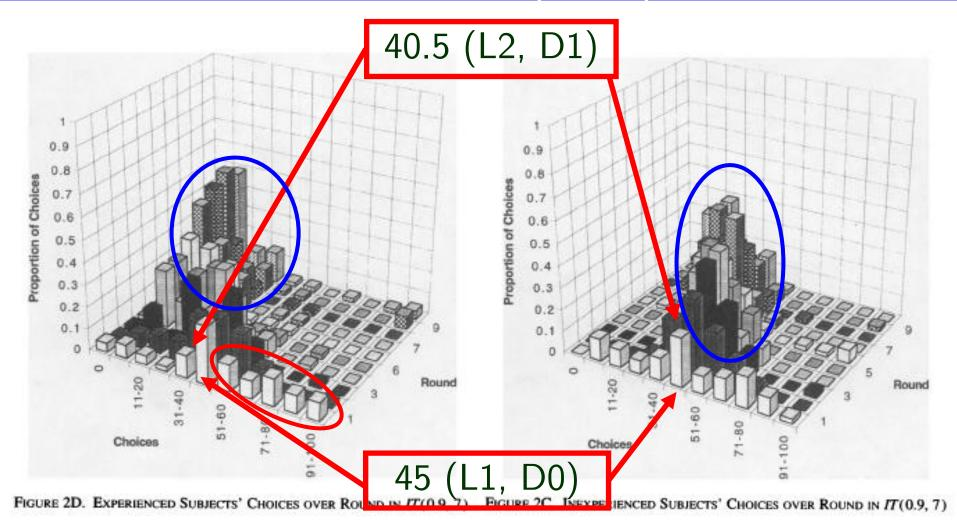
- Choices by [cross-game] experienced subjects are no different than choices by inexperienced subjects in the first round,
- but converge faster to equilibrium.

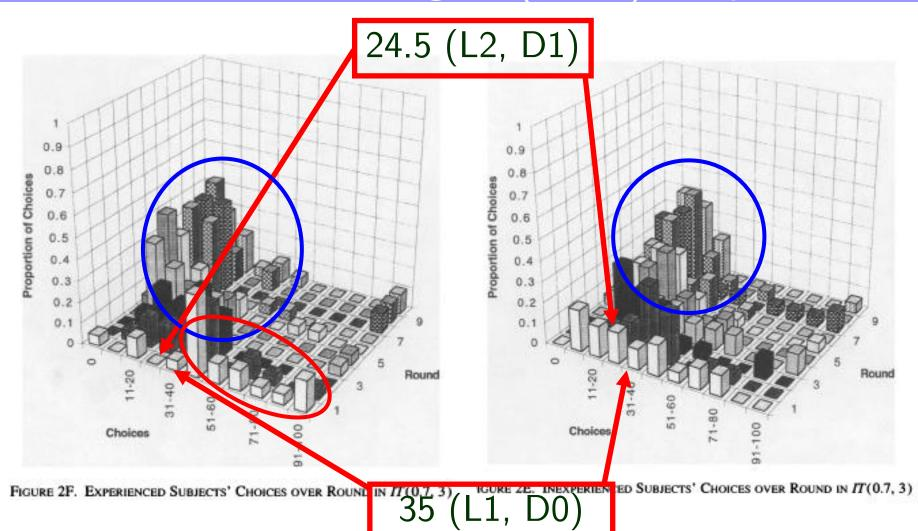
Inexperienced vs. Experienced...

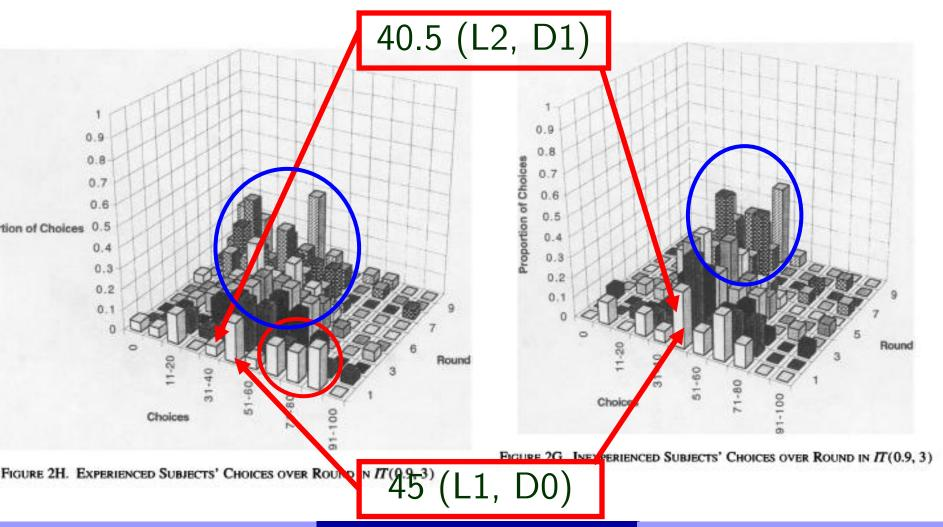


2023/4/18

35 (L1, D0)







Camerer, Ho and Weigelt (AER 1998)

- Classification of Types
 - ▶ Follow Stahl and Wilson (GEB 1995)
- ▶ Level-0: pick randomly from $N(\mu, \sigma)$
- ▶ Level-1: BR to level-0 with noise
- ▶ Level-2: BR to level-1 with noise
- ▶ Level-3: BR to level-2 with noise
- Estimate type, error using MLE

Camerer, Ho and Weigelt (AER 1998)

Table 3—Maximum-Likelihood Estimates and Log-Likelihoods for Levels of Iterated Dominance (First-Round Data Only)

| Parameter | | data of 3 or 7) | Nagel's data (groups of 16–18) | | | |
|--------------|----------|--------------------|--------------------------------|---------------|--|--|
| estimates | IT(p, n) | FT(p, n) | IT(0.5, n) | IT(2/3, n) | | |
| ω_0 | 15.93 | 21.72 | 45.83 (23.94) | 28.36 (13.11) | | |
| ω_{i} | 20.74 | 31.46 | 37.50 (29.58) | 34.33 (44.26) | | |
| ω_2 | 13.53 | 12.73 | 16.67 (40.84) | 37.31 (39.34) | | |
| ω_3 | 49.50 | 34.08 | 0.00 (5.63) | 0.00 (3.28) | | |
| μ | 70.13 | 100.50 | 35.53 (50.00) | 52.23 (50.00) | | |
| σ | 28.28 | 26.89 | 22.70 | 14.72 | | |
| ρ | 1.00 | 1.00 | 0.24 | 1.00 | | |
| -LL | 1128.29 | 1057.28 | 168.48 | 243.95 | | |
| pe distrik | oution | Laud L. Da | | L | | |

Level-k Reasoning

Joseph Lao-yi Wang

Camerer, Ho and Weigelt (AER 1998)

- Robustness Checks:
 - ▶ High stakes (Fig.1.3 small effect lowering numbers)
 - ▶ Median vs. Mean (Nagel 1999 same): BGT Fig. 5.1
 - $p^*(Median+18)$: Equilibrium is inside
- Subject Pool Variation:
 - ▶ Portfolio managers, Econ PhD, Caltech undergrads
 - Caltech Board of Trustees (CEOs)
 - ▶ Readers of Financial Times and Expansion
- Experience vs. Inexperience (for the same game)
 - ▶ Slonim (EE 2005) Experience good only for 1st rd.

Level-k Reasoning

- ▶ Theory for Initial Response (BGT, Ch. 5) vs. Theory for Equilibration (BGT, Ch. 6)
- First: Stahl and Wilson (GEB 1995)
- Better: Costa-Gomes, Crawford & Broseta (Econometrica 2001)
- ▶ Best 1: Camerer, Ho and Chong (QJE 2004)
 - Poisson Cognitive Hierarchy
- Best 2: Costa-Gomes & Crawford (AER 2006)

Level-k Theory: Stahl & Wilson (GEB 1995)

- Stahl and Wilson (GEB 1995)
- ▶ Level-0: Random play
- ▶ Level-1: BR to Random play
- ▶ Level-2: BR to Level-1
- Nash: Play Nash Equilibrium
- Worldly: BR to distribution of Level-0, Level-1 and Nash types

Level-k Theory: Stahl & Wilson (GEB 1995)

TABLE IV

PARAMETER ESTIMATES AND CONFIDENCE INTERVALS FOR MIXTURE MODEL WITHOUT RE TYPES

| | Estimate | Std. Dev. | 95 percent | conf. int. |
|------------|----------|-----------------|------------|------------|
| y 1 | 0.2177 | 0.0425 | 0.1621 | 0.3055 |
| 12 | 0.4611 | 0.0616 | 0.2014 | 0.8567 |
| | | | [0.2360] | 0.8567] |
| 2 | 3.0785 | 0.5743 | 1.9029 | 4.9672 |
| | | | [2.5631 | 5.0000] |
| 3 | 4.9933 | 0.9357 | 1.9964 | 5.0000 |
| | 0.0624 | 0.0063 | 0.0527 | 0.0774 |
| | 0.4411 | 0.0773 | 0.2983 | 0.5882 |
| | 0.3326 | 0.0549 | 0.2433 | 0.4591 |
| | 0.1749 | 0.0587 | 0.0675 | 0.3047 |
| l | 0.2072 | 0.0575 | 0.1041 | 0.3298 |
| } | 0.0207 | .0202 | 0.0000 | 0.0625 |
| 3 | 0.1666 | (.0601 V | oe.dist | ribution. |
| , | 0.4306 | 0799 | 0.2910 | 0.5702 |
| | -442.727 | | | |

- ▶ Costa-Gomes, Crawford & Broseta (2001)
- ▶ 18 2-player NF games designed to separate:
- ▶ Naive (L1), Altruistic (max sum)
- Optimistic (maximax), Pessimistic (maximin)
- ▶ L2 (BR to L1)
- ▶ D1/D2 (1/2 round of DS deletion)
- Sophisticated (BR to empirical)
- Equilibrium (play Nash)

- ▶ Three treatments (all no feedback):
- 1. Baseline (B)
 - Mouse click to open payoff boxes
- 2. Open Box (OB)
 - Payoff boxes always open
- 3. Training (TS)
 - Rewarded to choose equilibrium strategies

- Results 1: Consistency of Strategies with Iterated Dominance
- ▶ B, OB: 90%, 65%, 15% equilibrium play
 - ▶ For Equilibria requiring 1, 2, 3 levels of ID
- ▶ TS: 90-100% equilibrium play
 - ▶ For all levels
- Game-theoretic reasoning is not computationally difficult, but unnatural.

| | Result 2 | 2: Estima | ate Subj | ect Deci | sion Rule |
|--|----------|-----------|----------|----------|-----------|
|--|----------|-----------|----------|----------|-----------|

| | Cilliaco | Judice De | CISIOTI I (UIC |
|---------------|----------|-------------------|--------------------|
| Rule | E(u) | Choice (%) | Choice+Lookup (%) |
| Altruistic | 17.11 | 8.9 | 2.2 |
| Pessimistic | 20.93 | 0 | 4.5 |
| Naïve | 21.38 | 22.7 | 44.8 |
| Optimistic | 21.38 | 0 | 2.2 |
| L2 | 24.87 | 44.2 | 44.1 |
| D1 | 24.13 | 19.5 | 0 |
| D2 | 23.95 | 0 | 0 |
| Equilibrium | 24.19 | 5.2 | 0 |
| Sophisticated | 24.93 | 0 | 2.2 |
| 2023/4/18 | | Level-k Reasoning | Joseph Tao-yi Wang |

| Subject / | ‡ own p | ayoff | → other payoff | | |
|-------------|-----------|---------------|----------------|--------|--|
| Rule | Predicted | Actual | Predicted | Actual | |
| TS (Equil.) | >31 | 63.3 | >31 | 69.3 | |
| Equilibrium | >31— | → 21.5 | >31 | 79.0 | |
| Naive/Opt. | <31 | 21.1 | - | 48.3 | |
| Altruistic | <31 | 21.1 | _ | 60.0 | |
| L2 | >31 | 39.4 | =31 | 30.3 | |
| D1 | >31 | → 28.3 | >31 | 61.7 | |

- Result 3: Information Search Patterns
- Occurrence (weak requirement)
 - ▶ All necessary lookups exist somewhere
- Adjacency (strong requirement)
 - ▶ Payoffs compared by rule occur next to each other
- ► H-M-L-0: % of subjects w/ 67-100%, 34-66% or 0-33% compliance with Adjacency
- ► H-M-L-0: % of subjects not having 100% compliance with Occurrence

▶ Whole table is large...

TABLE V

AGGREGATE RATES OF COMPLIANCE WITH TYPES' OCCURRENCE AND ADJACENCY FOR TS AND BASELINE SUBJECTS, AND FOR BASELINE SUBJECTS BY

MOST LIKELY TYPE ESTIMATED FROM DECISIONS ALONE, IN PERCENTAGES (— VACUOUS)

| Treatment (# subjects) | $Altruistic \\ J = H, M, L, 0$ | Pessimistic $j = H, M, L, 0$ | $Na\"{i}ve$ $j = H, M, L, 0$ | $Optimistic \\ j = A, 0$ | L2 $j = H, M, L, 0$ | D1 $j = H, M, L, 0$ | D2 $j = H, M, L, 0$ | Equilibrium $j = H, M, L, 0$ | Sophisticated $j = H, M, L, 0$ |
|--------------------------|--------------------------------|------------------------------|------------------------------|--------------------------|-------------------------|---------------------------|-------------------------|---------------------------------------|--------------------------------|
| TS (12) Baseline (45) | 3,10,50,27 14,11,51,24 | 44,7,36,13 74,2,11,14 | 83,2,0,15 78,4,4,14 | 86,14 85,15 | 76,2,0,22 67,14,5,14 | 92,3,1,5 52,19,15,14 | 92,3,1,5 50,19,15,14 | 96,1,1, <mark>3</mark> 42,23,19,16 | 75,1,1,24 39,21,20,21 |
| Altruistic (2) | 78,6,11, <mark>6</mark> | 56,8,33,3 | 53,3,42,3 | <mark>97</mark> ,3 | 47,8,39,6 | 36,6,56,3 | 33,8,56,3 | 31,11,56,3 | 28,14,56,3 |
| Pessimistic (0) | _,_,_,_ | _,_,_,_ | —,—,—,— | | —,—,—,— | —,—,—,— | —,—,—,— | —,—,—,— | —,—,—,— |
| Naïve / Optim. (11) | 9,5,53,33 | 85,1,9,5 | <mark>89</mark> ,5,3,4 | <mark>96</mark> ,4 | 42,24,3,31 | 45,22,20,13 | 43,18,23,16 | 26,24,28,23 | 23,23,27,27 |
| L2 (23) | 8,12,58,22 | 72,2,9,17 | 78,3,0,18 | 80,20 | 85,6,3, <mark>6</mark> | 57,20,9,15 | 54,21,10,15 | 49,24,12,15 | 46,22,12,20 |
| D1 (7) | 23,21,26,29 | 59 ,3,16,23 | 63 ,7,6,23 | 77 ,23 | 53 ,21,6,21 | 48,17,14, <mark>20</mark> | 45,19,15,21 | 42,20,17,21 | 38,14,21,27 |
| D2(0) | _,_,_,_ | _,_,_,_ | _,_,_,_ | _ ,_ | _,_,_,_ | _,_,_,_ | —,—,—,— | —,—,—,— | _,_,_,_ |
| Equilibrium (2) | 6,8,86,0 | 100 ,0,0,0 | 97 ,3,0,0 | 100 ,0 | 64 ,36,0,0 | <mark>69</mark> ,17,14,0 | 67 ,19,14,0 | 56,25,19,0 | 53,19,28,0 |
| Sophisticated (0) | | | | | | | | | _,_,_,_ |

- ▶ 96% of TS are High Adjacency
 - Only 3% violateOccurrence
- 56% of Equilibrium are High Adjacency
 - ▶ 25/19% are M/L
 - ▶ 100% Occurrence
 - "Game-theoretic

| | Treatment (# subjects) | Equilibrium $j = H, M, L, 0$ | Sophisticated $j = H, M, L, 0$ |
|---|-----------------------------------|------------------------------|---------------------------------------|
| | TS (12) Baseline (45) | 96,1,1,3 42,23,19,16 | 75,1,1,24 39,21,20,21 |
| | Altruistic (2) Pessimistic (0) | 31,11,56,3 | 28,14,56,3 |
| / | Naïve / Optim. (11) L2 (23) | | , , , , 23,23,27,27 46,22,12,20 |
| | D1 (7) D2 (0) | 42,20,17,21 | 38,14,21,27 |
| | Equilibrium (2) Sophisticated (0) | | ,,, 53,19,28,0 ,,,_ |
| | | | |

reasoning is not difficult, but unnatural."

- Optimistic has vacuous Adjacency
 - Adjacency = Occurrence

TABLE V

AGGREGATE RATES OF COMPLIANCE WITH TYPES' OCCURRENCE AND ADJACENCY FOR TS AND BASELINE SUBJECTS, AND MOST LIKELY TYPE ESTIMATED FROM DECISIONS ALONE, IN PERCENTAGES (— VACUOUS)

| Treatment (# subjects) | $Altruistic \\ J = H, M, L, 0$ | $Pessimistic \\ j = H, M, L, 0$ | $Na\"{i}ve$ $j = H, M, L, 0$ | $Optimistic \\ j = A, 0$ | L2 $j = H, M, L, 0$ | D1 $j = H, M, L, 0$ | D2 $j = H, M, L, 0$ |
|---|--|---|--|---------------------------------------|--|--|---|
| TS (12) Baseline (45) | 3,10,50,27 14,11,51,24 | 44,7,36,13 74,2,11,14 | 83,2,0,15 78,4,4,14 | 86,14 85,15 | 76,2,0,22 67,14,5,14 | 92,3,1,5 52,19,15,14 | 92,3,1,5 50,19,15,14 |
| Altruistic (2) Pessimistic (0) Naïve/Optim. (11) L2 (23) D1 (7) | 78,6,11,6 —,—,—,— 9,5,53,33 8,12,58,22 23,21,26,29 | 56,8,33,3 —,—,—,— 85,1,9,5 72,2,9,17 59 ,3,16,23 | 53,3,42,3 —,—,—,— 89,5,3,4 78,3,0,18 63,7,6,23 | 97,3 —,— 96,4 80,20 77,23 | 47,8,39,6 —,—,—,— 42,24,3,31 85,6,3,6 53,21,6,21 | 36,6,56,3 —,—,—,— 45,22,20,13 57,20,9,15 48,17,14,20 | 33,8,56,3 —,—,—,— 43,18,23,16 54,21,10,15 45,19,15,21 |
| D2 (0) Equilibrium (2) Sophisticated (0) | | | —,—,—,— 97,3,0,0 —,—,—,— | —,— <mark>100</mark> ,0 —,— | -,-,-,- 64,36,0,0 -,-,-,- | ,,, 69,17,14,0 ,,, | |

- Most Altruistic, Naive and L2 subjects are High Adjacency (100% Occurrence)
 - Most frequent across all types

| Treatment (# subjects) | $Altruistic \\ J = H, M, L, 0$ | Pessimistic $j = H, M, L, 0$ | $Na\"{i}ve$ $j=H,M,L,0$ | L2 $j = H, M, L, 0$ | D1 $j = H, M, L, 0$ | D2 $j = H, M, L, 0$ |
|---|---|---|--|--|--|---|
| TS (12) Baseline (45) | 3,10,50,27 14,11,51,24 | 44,7,36,13 74,2,11,14 | 83,2,0,15 78,4,4,14 | 76,2,0,22 67,14,5,14 | 92,3,1,5 52,19,15,14 | 92,3,1,5 50,19,15,14 |
| Altruistic (2) Pessimistic (0) Naïve/Optim. (11) L2 (23) D1 (7) | 78,6,11,6 9,5,53,33 8,12,58,22 23,21,26,29 | 56,8,33,3 —,—,—,— 85,1,9,5 72,2,9,17 59,3,16,23 | 53,3,42,3 —,—,—,— 89,5,3,4 78,3,0,18 63,7,6,23 | 47,8,39,6 —,—,—,— 42,24,3,31 85,6,3,6 53,21,6,21 | 36,6,56,3 —,—,—,— 45,22,20,13 57,20,9,15 48,17,14,20 | 33,8,56,3 -,-,-,- 43,18,23,16 54,21,10,15 45,19,15,21 |
| D2 (0) Equilibrium (2) Sophisticated (0) | -,-,-,- 6,8,86,0 -,-,-,- | ,,, 100,0,0,0 ,,,_ | | | | ,,, 67,19,14,0 ,,, |

- More Equilibrium and D1 have High Adjacency for other types
 - ▶ 20% *D1* subjects even violate Occurrence

| Treatment (# subjects) | Altruistic $J = H, M, L, 0$ | $Pessimistic \\ j = H, M, L, 0$ | $Na\"{i}ve$ $j = H, M, L, 0$ | L2 $j = H, M, L, 0$ | D1 $j = H, M, L, 0$ | D2 $j = H, M, L, 0$ |
|--------------------------------|-----------------------------|---------------------------------|----------------------------------|--------------------------|---|-----------------------------------|
| TS (12) Baseline (45) | 3,10,50,27 14,11,51,24 | 44,7,36,13 74,2,11,14 | 83,2,0,15 78,4,4,14 | 76,2,0,22 67,14,5,14 | 92,3,1,5 52,19,15,14 | 92,3,1,5 50,19,15,14 |
| Altruistic (2) Pessimistic (0) | 78,6,11, <mark>6</mark> | 56,8,33,3 | 53,3,42,3 | 47,8,39,6 | 36,6,56,3 | 33,8,56,3 |
| Naïve / Optim. (11) | 9,5,53,33 8,12,58,22 | , , , 85,1,9,5 72,2,9,17 | , , , , 89,5,3,4 78,3,0,18 | 42,24,3,31 85,6,3,6 | —,—,—,— 45,22,20,13 57,20,9,15 | ,,, 43,18,23,16 54,21,10,15 |
| D1 (7) | 23,21,26,29 | <mark>59</mark> ,3,16,23 | <mark>63</mark> ,7,6,23 | <mark>53</mark> ,21,6,21 | <mark>48</mark> ,17,14, <mark>20</mark> | 45,19,15,21 |
| D2 (0) Equilibrium (2) | 6,8,86,0 | 100,0,0,0 | 97 ,3,0,0 | | 69 ,17,14,0 | 67,19,14,0 |

Soprusticatea (0)

Level-k Theory: Cognitive Hierarchy

- Camerer, Ho and Chong (QJE 2004)
- ▶ Poisson distribution of level-k thinkers $f(k|\tau)$
 - τ = mean number of thinking steps
- ▶ Level-0: choose randomly or use heuristics
- ▶ Level-*k* thinkers use *k* steps of thinking BR to a mixture of lower-step thinkers
 - ▶ Belief about others is Truncated Poisson
- Easy to compute; Explains many data

- ► Costa-Gomes & Crawford (2006)
- ▶ 2-Person Guessing Games (*p*-beauty contest)
 - ▶ Player 1 guesses 300-500, target = 0.7
 - ▶ Player 2 guesses 100-900, target = 1.5
 - $\triangleright 0.7 \times 1.5 = 1.05 > 1...$
- Unique Equilibrium @ upper bound (500, 750)
- ▶ In general:
- ▶ Target1 x Target2 > 1: Nash @ upper bounds
- ▶ Target1 x Target2 < 1: Nash @ lower bounds

- ▶ 16 Different Games
- Limits:
- $\gamma = [300, 500], \delta = [300, 900]$
- ▶ Target: 1 = 0.5, 2 = 0.7, 3 = 1.3, 4 = 1.5

No feedback – Elicit Initial Responses

- Define Various Types:
- Equilibrium (EQ): BR to Nash (play Nash)
- Defining L0 as uniformly random
 - ▶ Based on evidence from past normal-form games
- ▶ Level-k types L1, L2, and L3:
- ▶ L1: BR to L0
- ▶ L2: BR to L1
- ▶ L3: BR to L2

- Dominance types:
 - ▶ D1: Does one round of dominance and BR to a uniform prior over partner's remaining decisions
 - ▶ D2: Does two rounds and BR to a uniform prior
- Sophisticated (SOPH): BR to empirical distribution of others' decisions
 - ▶ Ideal type (if all subjects are SOPH, coincide with Equilibrium)
 - See if anyone has a transcended understanding of others' decisions

| ء ا | walk | Thec | rv. C | GC(I) | AFR C | 2006) | | |
|-----|----------|------|-------|-------|-------|--------|-----|------|
| | Game | L1 | L2 | L3 | D1 | D2 | EQ | SOPH |
| | 14. β4γ2 | 600 | 525 | 630 | 600 | 611.25 | 750 | 630 |
| | 6. δ3γ4 | 520 | 650 | 650 | 617.5 | 650 | 650 | 650 |
| | 7. δ3δ3 | 780 | 900 | 900 | 838.5 | 900 | 900 | 900 |
| | 11. δ2β3 | 350 | 546 | 318.5 | 451.5 | 423.15 | 300 | 420 |
| | 16. α4α2 | 450 | 315 | 472.5 | 337.5 | 341.25 | 500 | 375 |
| | 1. α2β1 | 350 | 105 | 122.5 | 122.5 | 122.5 | 100 | 122 |
| | 15. α2α4 | 210 | 315 | 220.5 | 227.5 | 227.5 | 350 | 262 |
| | 13. γ2β4 | 350 | 420 | 367.5 | 420 | 420 | 500 | 420 |
| | 5. γ4δ3 | 500 | 500 | 500 | 500 | 500 | 500 | 500 |
| | 4. γ2β1 | 350 | 300 | 300 | 300 | 300 | 300 | 300 |
| | 10. α4β1 | 500 | 225 | 375 | 262.5 | 262.5 | 150 | 300 |
| | 8. δ3δ3 | 780 | 900 | 900 | 838.5 | 900 | 900 | 900 |
| | 12. β3δ2 | 780 | 455 | 709.8 | 604.5 | 604.5 | 390 | 695 |
| | 3. β1γ2 | 200 | 175 | 150 | 200 | 150 | 150 | 162 |
| | 2. β1α2 | 150 | 175 | 100 | 150 | 100 | 100 | 132 |
| 202 | 9. β1α4 | 150 | 250 | 112.5 | 162.5 | 131.25 | 100 | 187 |

- ▶ 43 (out of 88) subjects in the baseline made exact guesses (+/- 0.5) in 7 or more games
- ▶ Distribution: (L1, L2, L3, EQ) = (20, 12, 3, 8)

TABLE 1—SUMMARY OF BASELINE AND OB SUBJECTS' ESTIMATED TYPE DISTRIBUTIONS

| Туре | Apparent from guesses | Econometric from guesses | Econometric from guesses, excluding random | Econometric from guesses, with specification test | Econometric from guesses and search, with specification test |
|--------------|-----------------------|--------------------------------|--|---|---|
| L1 | 20 | 43 | 37 | 27 | 29 |
| L2 | 12 | 20 | 20 | 17 | 14 |
| L3 | 3 | 3 | 3 | 1 | 1 |
| D1 | 0 | 5 | 3 | 1 | 0 |
| D2 | 0 | 0 | 0 | 0 | 0 |
| Eq. | 8 | 14 | 13 | 11 | 10 |
| Soph. | 0 | 3 | 2 | 1 | 1 |
| Unclassified | 45 | 0 | 10 | 30 | 33 |

Note: The far-right-hand column includes 17 OB subjects classified by their econometric-from-guesses type estimates.

- No Dk types
- No SOPH types
- ▶ No L0 (only in the minds of L1...)
- Deviation from Equilibrium is cognitive
- Cannot distinguish/falsify Cognitive Hierarchy
 - ▶ BR against lower types, not just L(k-1)
- But distribution is not Poisson (against CH)
 - ▶ Is the Poisson assumption crucial?

- ▶ Pseudotypes: Constructed with subjects' guesses in 16 games (pseudo-1 to pseudo-88)
- Specification Test: Compare the likelihood of subject's type w/ likelihoods of pseudotypes
 - ▶ Should beat at least 87/8 = 11 pseudotypes since:
 - $ightharpoonup \Pr(\text{random type beats other 7 pre-set types})=1/8$
 - Unclassified if failed
- Omitted Type Test: Find clusters that
 - ▶ (a) Look like each other, (b) not like pre-set types
 - ▶ High pseudotype likelihood within, but low outside

- ▶ 5 small clusters; total = 11 of 88 subjects
- Other clusters?
 - ▶ Could find more smaller clusters in a larger sample, but size smaller than 2/88 (approx. 2%)
- Smaller clusters could be treated as errors
 - ▶ No point to build one model per subject...
 - ▶ A model for only 2% of population is not general enough to make it worth the trouble

- Large fraction of subjects' deviations from equilibrium explained by Level-k model
 - (that can be explained by a model)
- Although the model explains only half+ of subjects' deviations from equilibrium,
- it may still be optimal for a modeler to treat the rest of the deviations as errors
 - Since the rest is not worth modeling...

Does Level-k Explain Hide-and-Seek Games?

- Aggregate RTH Hide-and-Seek Game Results:
- ▶ Both Hiders and Seekers over-choose central A
- Seekers choose central A even more than hiders

| | Α | В | A | Α |
|---------|--------|--------|--------|--------|
| Hiders | 0.2163 | 0.2115 | 0.3654 | 0.2067 |
| (624) | | | | |
| Seekers | 0.1821 | 0.2054 | 0.4589 | 0.1536 |
| (560) | | | | |

Hide-and-Seek: Crawford and Iriberri (2007)

- Can a strategic theory explain this?
- Level-k: Each role is filled by Lk types: L0, L1, L2, L3, or L4 (probabilities to be estimated)
 - ▶ Note: In Hide and Seek the types cycle after L4...
- ▶ High types anchor beliefs in a naive ∠0 type and adjusts with iterated best responses:
 - ▶ L1 best responds to L0 (with uniform errors)
 - ▶ L2 best responds to L1 (with uniform errors)
 - **...**
 - ▶ Lk best responds to Lk-1 (with uniform errors)

Hide-and-Seek Game: Anchoring Type Level-0

- ▶ LO Hiders and Seekers are symmetric
 - ▶ Favor salient locations equally
- 1. Favor B: choose with probability q > 1/4
- 2. Favor end A: choose with prob. p/2>1/4
 - ▶ Choice probabilities: (p/2, q, 1 p q, p/2)
- Note: Specification of Anchoring Type ∠0 is the key to model's explanatory power
 - ▶ See Crawford and Iriberri (AER 2007) for other LO
 - Cannot use uniform L0 (coincide with equilibrium)

Hide-and-Seek: Crawford and Iriberri (2007)

- ▶ More (or less) attracted to B: p/2 < q (p/2 > q)
- ▶ L1 Hiders choose central A

Table 2—Types' Expected Payoffs and Choice Probabilities in RTH's Games when p > 1/2 and q > 1/4

| Hider | Expected payoff | Choice probability | Expected payoff | Choice probability | Seeker | Expected payoff | Choice probability | Expected payoff | Choice probability |
|---------------------------|-----------------|-----------------------|-----------------|--------------------|------------------------------|-----------------|--------------------|-----------------|-----------------------|
| <i>L0</i> (Pr. <i>r</i>) | _ Mor | eB- | Less | s B - | $\frac{1}{L0(\text{Pr. }r)}$ | Mor | e B | _ Les | sB- |
| A | _ | p/2 | _ | p/2 | A | _ | p/2 | _ | p/2 |
| В | _ | q | _ | q | В | _ | q | _ | q |
| A | _ | 1-p-q | _ | 1-p-q | A | _ | 1-p-q | _ | 1-p-q |
| A | _ | p/2 | _ | p/2 | A | | p/2 | | p/2 |
| L1 (Pr. s) | | | | | LI(Pr.s) | | | | |
| A | 1 - p/2 < 3/4 | 0 | 1 - p/2 < 3/4 | U | A | p/2 > 1/4 | 0 | p/2 > 1/4 | 1/2 |
| В | 1 - q < 3/4 | 0 | 1 - q < 3/4 | 0 | B | q > 1/4 | 1 | q > 1/4 | 0 |
| A | p + q > 3/4 | 1 | p + q > 3/4 | 1 | A | 1 - p - q < 1/4 | . 0 | 1-p-q < 1/4 | 0 |
| A | 1 - p/2 < 3/4 | 0 | 1 - p/2 < 3/4 | 0 | A | p/2 > 1/4 | 0 | p/2 > 1/4 | 1/2 |
| <i>L2</i> (Pr. <i>t</i>) | | | | | L2 (Pr. t) | | | | |
| A (11.1) | 1 | 1/3 | 1/2 | 0 | A | 0 | 0 | 0 | 0 |
| В | 0 | 0 | 1 | 1/2 | В | 0 | 0 | 0 | 0 |
| A | 1 | 1/3 | 1 | 1/2 | A | 1 | 1 | 1 | 1 |
| A | 1 | 1/3 | 1/2 | 0 | A | 0 | 0 | 0 | 0 |

Hide-and-Seek: Crawford and Iriberri (2007)

- ▶ More (or less) attracted to B: p/2 < q (p/2 > q)
- ▶ L1 Seekers avoid central A (pick B or end A)

Table 2—Types' Expected Payoffs and Choice Probabilities in RTH's Games when p > 1/2 and q > 1/4

| More B Less B - More B Less B - Less B | | | | | | | | | | |
|---|--------------------------------------|---------------|-----|---------------|-------------|------------------------------|-----------|-----|-------------|--------|
| $\begin{array}{cccccccccccccccccccccccccccccccccccc$ | Hider | | | | | Seeker | | | | |
| $\begin{array}{cccccccccccccccccccccccccccccccccccc$ | <i>L0</i> (Pr. <i>r</i>) | _ Mor | eB- | _ Less | sB- | $\frac{1}{L0(\text{Pr. }r)}$ | Mor | e B | _ Les | ss B - |
| A $ 1-p-q$ $ 1-p-q$ A | A | _ | p/2 | _ | <i>p</i> /2 | A | _ | p/2 | _ | p/2 |
| A $ p/2$ $ p/2$ $ -$ | В | _ | q | _ | q | | _ | q | _ | q |
| LI (Pr. s) A | A | _ | | | | I . | | | _ | |
| A $1-p/2 < 3/4$ 0 $1-p/2 < 3/4$ 0 B $1-q < 3/4$ 0 $1-q < 3/4$ 0 $1-q < 3/4$ 0 $1-q < 3/4$ 0 $1-q < 3/4$ 1 $1-q $ | A | _ | p/2 | _ | p/2 | A | _ | p/2 | _ | p/2 |
| B $1-q < 3/4$ 0 $1-q < 3/4$ 0 B $q > 1/4$ 1 $q > 1/4$ 0 A $p+q > 3/4$ 1 $p+q > 3/4$ 1 A $1-p-q < 1/4$ 0 $1-p-q < 1/4$ 1 $1/2$ | L1 (Pr. s) | | | | | LI(P-g) | | | | • |
| A $p+q>3/4$ 1 $p+q>3/4$ 1 A 1- $p-q<1/4$ 0 A 1- A | A | 1 - p/2 < 3/4 | 0 | 1 - p/2 < 3/4 | 0 | A | p/2 = 1/A | 0 | p/2 > 1/4 | 1/2 |
| A $1-p/2 < 3/4$ 0 $1-p/2 < 3/4$ 0 A $p/2 > 1/4$ 0 $p/2 > 1/4$ 1/2 L2 (Pr. t) A 1 1/3 1/2 0 A 0 0 0 0 0 B 0 0 1 1/2 B 0 0 0 0 A 1 1/3 1 1/2 A 1 1 1 1 | В | 1 - q < 3/4 | 0 | 1 - q < 3/4 | 0 | В | q > 1/4 | | q > 1/4 | 0 |
| $\begin{array}{cccccccccccccccccccccccccccccccccccc$ | A | p + q > 3/4 | 1 | | | A | | 4 0 | 1-p-q < 1/4 | 1 0 |
| A 1 1/3 1/2 0 A 0 0 0 0 0 0 0 0 0 0 0 0 0 0 0 0 0 | A | 1 - p/2 < 3/4 | 0 | 1 - p/2 < 3/4 | 0 | A | p/2 > 1/4 | 0 | p/2 > 1/4 | 1/2/ |
| A 1 1/3 1/2 0 A 0 0 0 0 0 0 0 0 0 0 0 0 0 0 0 0 0 | $L2\left(\operatorname{Pr},t\right)$ | | | | | L2 (Pr. t) | | | | |
| A 1 1/3 1 1/2 A 1 1 1 1 | A | 1 | 1/3 | 1/2 | 0 | | 0 | 0 | 0 | 0 |
| | В | 0 | | 1 | 1/2 | В | 0 | 0 | 0 | 0 |
| A 1 1/3 1/2 0 A 0 0 0 | A | 1 | 1/3 | 1 | 1/2 | A | 1 | 1 | 1 | 1 |
| | A | 1 | 1/3 | 1/2 | 0 | A | 0 | 0 | 0 | 0 |

Hide-and-Seek: Crawford and Iriberri (2007)

- More (or less) attracted to B: p/2 < q (p/2 > q)
- ▶ L2 Hiders choose central A with prob. in [0,1]

Table 2—Types' Expected Payoffs and Choice Probabilities in RTH's Games when p > 1/2 and q > 1/4

| Hider | Expected payoff | Choice probability | Expected payoff | Choice probability | Seeker | Expected payoff | Choice probability | Expected payoff | Choice probability |
|---------------------------|-----------------|-----------------------|-----------------|--------------------|---------------------------------|-----------------|--------------------|-----------------|-----------------------|
| <i>L0</i> (Pr. <i>r</i>) | _ Mor | eB- | Less | s B - | $\frac{1}{L0 (\text{Pr. } r)}$ | Mor | eB_ | Les | s B |
| A | _ | p/2 | _ | p/2 | A | _ | p/2 | _ | p/2 |
| В | _ | q | _ | q | В | _ | q | _ | q |
| A | _ | 1 - p - q | _ | 1 - p - q | A | _ | 1 - p - q | _ | 1 - p - q |
| A | _ | p/2 | _ | p/2 | A | _ | p/2 | _ | p/2 |
| <i>L1</i> (Pr. s) | | | | | <i>L1</i> (Pr. s) | | | | |
| A | 1 - p/2 < 3/4 | 0 | 1 - p/2 < 3/4 | 0 | A ` ´ | p/2 > 1/4 | 0 | p/2 > 1/4 | 1/2 |
| В | 1 - q < 3/4 | 0 | 1 - q < 3/4 | 0 | В | q > 1/4 | 1 | a > 1/4 | 0 |
| A | p + q > 3/4 | 1 | p + q > 3/4 | 1 | A | 1-p-q < 1/4 | 9 | 1 - p - q < 1/4 | 0 |
| A | 1 - p/2 < 3/4 | 0 | 1 - p/2 < 3/4 | 0 | A | p/2 > 1/4 | 0 | p/2 > 1/4 | 1/2 |
| L2 (Pr. t) | | | | | <i>L2</i> (Pr. <i>t</i>) | | | | |
| Α ` ΄ | 1 | 1/3 | 1/2 | 0 | A ` ´ | 0 | 0 | 0 | 0 |
| В | 0 | 0 | 1 | 1/2 | В | Û | 0 | 0 | 0 |
| A | 1 | 1/3 | 1 | 1/2 | A | 1 | 1 | 1 | 1 |
| A | 1 | 1/3 | 1/2 | 0 | A | 0 | 0 | 0 | 0 |
| <i>L3</i> (Pr. <i>u</i>) | | | | | <i>L3</i> (Pr. <i>u</i>) | | | | |
| Λ | 11 | 1 /2 | 11 | 1/2 | Λ (2 2.1 3.7) | 1/2 | 1 /2 | 0 | 0 |

Hide-and-Seek: Crawford and Iriberri (2007)

- More (or less) attracted to B: p/2 < q (p/2 > q)
- ▶ L2 Seekers choose central A for sure

Table 2—Types' Expected Payoffs and Choice Probabilities in RTH's Games when p>1/2 and q>1/4

| Hider | Expected payoff | Choice probability | Expected payoff | Choice probability | Seeker | Expected payoff | Choice probability | Expected payoff | Choice probability |
|--------------------------------|----------------------------|-----------------------|----------------------------|--------------------|------------------------------|------------------------|--------------------|------------------------|---|
| <i>L0</i> (Pr. r) | — Mor | e B | Les | sB- | $\frac{1}{L0(\text{Pr. }r)}$ | Mor | eB_ | _ Les | ss B - |
| A B | | $\frac{p/2}{q}$ | _ _ | $\frac{p/2}{q}$ | A B | _ | $\frac{p/2}{q}$ | _ | $\frac{p/2}{q}$ |
| A A | _ | 1-p-q $p/2$ | _ | 1-p-q $p/2$ | A A | _ | 1-p-q $p/2$ | _ | 1-p-q $p/2$ |
| <i>L1</i> (Pr. s) A | 1 - p/2 < 3/4 | | 1 - p/2 < 3/4 | | <i>L1</i> (Pr. s) A | p/2 > 1/4 | 0 | p/2 > 1/4 | 1/2 |
| B A | 1 - q < 3/4 p + q > 3/4 | 0 | 1 - q < 3/4 p + q > 3/4 | | | q > 1/4 1-p-q < 1/4 | | q > 1/4 1-p-q < 1/4 | |
| A L2 (Pr. t) | 1 - p/2 < 3/4 | | 1 - p/2 < 3/4 | | A L2 (Pr. t) | p/2 > 1/4 | 0 | p/2 > 1/4 | 1/2 |
| A B | 1 0 | 1/3 0 | 1/2 | 0 1/2 | A B | 0 | 0 | 0 | $\begin{pmatrix} 0 \\ 0 \\ 1 \end{pmatrix}$ |
| A A | 1 | 1/3 1/3 | 1/2 | 1/2 0 | A | 0 | 0 | 0 | $\begin{pmatrix} 1 \\ 0 \end{pmatrix}$ |
| <i>L3</i> (Pr. <i>u</i>) A | 1 | 1/3 | 1 | 1/3 | L3 (Pr. u) A | 1/3 | 1/3 | 0 | 0 |

| Hider | Expected payoff | Choice probability | Expected payoff | Choice probability | Seeker | Expected payoff | Choice probability | Expected payoff | Choice probability |
|---------------------------|----------------------------|-----------------------|----------------------------|--------------------|---|------------------------|-----------------------|------------------------|--------------------|
| <i>L0</i> (Pr. <i>r</i>) | Mor | e B | Les | sB- | $\boxed{\frac{1}{L0(\text{Pr. }r)}}$ | Mor | e B | Les | sB- |
| A | _ | p/2 | _ | p/2 | A | _ | p/2 | - | p/2 |
| B A | _ | q | _ | q | В | _ | q | _ | q |
| A | _ | 1-p-q | _ | 1-p-q | A A | _ | 1-p-q | _ | 1-p-q |
| | | <i>p</i> /2 | _ | p/2 | | | <i>p</i> /2 | | <i>p</i> /2 |
| L1 (Pr. s) | 1 /2 - 2/4 | 0 | 1 /2 - 2 // | 0 | L1 (Pr. s) | 10 > 1/4 | 0 | 10 > 1/4 | 1./0 |
| A B | 1 - p/2 < 3/4 | 0 | 1 - p/2 < 3/4 | 0 | A B | p/2 > 1/4 q > 1/4 | 0 1 | p/2 > 1/4 q > 1/4 | 1/2 0 |
| A | 1 - q < 3/4 p + q > 3/4 | 1 | 1 - q < 3/4 p + q > 3/4 | 1 | A | q > 1/4 1-p-q < 1/4 | | q > 1/4 1-p-q < 1/4 | |
| A | 1 - p/2 < 3/4 | | 1 - p/2 < 3/4 | | A | p/2 > 1/4 | 0 | p/2 > 1/4 | 1/2 |
| | 1 p/2 (0/) | | 1 p/2 (0/) | | | p. 2 > 1, . | | P12 - 111 | 1, 2 |
| <i>L2</i> (Pr. <i>t</i>) | 1 | 1/3 | 1/2 | 0 | $\begin{array}{ c c } L2 \text{ (Pr. } t) \\ A \end{array}$ | 0 | 0 | 0 | 0 |
| В | 0 | 0 | 1 | 1/2 | В | 0 | 0 | 0 | 0 |
| A | 1 | 1/3 | 1 | 1/2 | A | 1 | 1 | 1 | 1 |
| A | 1 | 1/3 | 1/2 | 0 | A | Û | 0 | 0 | 0 |
| <i>L3</i> (Pr. <i>u</i>) | | | | | £3 (Pr. u) | | | | |
| A | 1 | 1/3 | 1 | 1/3 | A | 1/3 | 1/3 | 0 | 0 |
| В | 1 | 1/3 | 1 | 1/3 | В | 0 | 0 | 1/2 | 1/2 |
| A | 0 | 0 | 0 | 0 | A | 1/3 | 1/3 | 1/2 | 1/2 |
| A | 1 | 1/3 | 1 | 1/3 | A | 1/3 | 1/3 | 0 | 0 |
| L4 (Pr. v) | | | | | <i>L4</i> (Pr. v) | | | | |
| A | 2/3 | 0 | 1 | 1/2 | A | 1/3 | 1/3 | 1/3 | 1/3 |
| В | 1 | 1 | 1/2 | 0 | В | 1/3 | 1/3 | 1/3 | 1/3 |
| A | 2/3 | 0 | 1/2 | 0 | A | 0 | 0 | 0 | 0 |
| A | 2/3 | 0 | 1 | 1/2 | A | 1/3 | 1/3 | 1/3 | 1/3 |

2023/4/10

| Hider | Expected payoff | Choice probability | Expected payoff | Choice probability | Seeker | Expected payoff | Choice probability | Expected payoff | Choice probability |
|---------------------------|-----------------|--------------------|-----------------|--------------------|------------------------------|-----------------|--------------------|-----------------|--------------------|
| ${L0(\text{Pr. }r)}$ | — Mor | re B | Les | sB- | $\frac{1}{L0(\text{Pr. }r)}$ | Mor | e B | Les | ss B - |
| A | _ | p/2 | - | p/2 | A | _ | p/2 | _ | p/2 |
| В | _ | q | _ | q | В | _ | q | _ | q |
| A | _ | 1-p-q | _ | 1-p-q | A | _ | 1-p-q | _ | 1-p-q |
| A | _ | p/2 | _ | p/2 | A | _ | p/2 | _ | p/2 |
| L1 (Pr. s) | | | | | <i>L1</i> (Pr. s) | | | | |
| A | 1 - p/2 < 3/4 | 0 | 1 - p/2 < 3/4 | . 0 | A | p/2 > 1/4 | 0 | p/2 > 1/4 | 1/2 |
| В | 1 - q < 3/4 | 0 | 1 - q < 3/4 | 0 | В | q > 1/4 | 1 | q > 1/4 | 0 |
| A | p + q > 3/4 | 1 | p + q > 3/4 | 1 | A | 1 - p - q < 1/4 | 0 | 1-p-q < 1/4 | 1 0 |
| A | 1 - p/2 < 3/4 | 0 | 1 - p/2 < 3/4 | . 0 | A | p/2 > 1/4 | 0 | p/2 > 1/4 | 1/2 |
| <i>L2</i> (Pr. <i>t</i>) | | | | | <i>L2</i> (Pr. <i>t</i>) | | | | |
| A (11.1) | 1 | 1/3 | 1/2 | 0 | A | 0 | 0 | 0 | 0 |
| В | 0 | 0 | 1 | 1/2 | В | 0 | 0 | 0 | 0 |
| A | 1 | 1/3 | 1 | 1/2 | A | 1 | 1 | 1 | 1 |
| A | 1 | 1/3 | 1/2 | 0 | A | 0 | 0 | 0 | 0 |
| <i>L3</i> (Pr. <i>u</i>) | | | | | <i>L3</i> (Pr. <i>u</i>) | | | | |
| A | 1 | 1/3 | 1 | 1/3 | A | 1/3 | 1/3 | 0 | 0 |
| В | 1 | 1/3 | 1 | 1/3 | В | 0 | 0 | 1/2 | 1/2 |
| A | 0 | 0 | 0 | 0 | A | 1/3 | 1/3 | 1/2 | 1/2 |
| A | 1 | 1/3 | 1 | 1/3 | A | 1/3 | 1/3 | 0 | 0 |
| <i>L4</i> (Pr. v) | | | | | <i>L4</i> (Pr. v) | | | | |
| A | 2/3 | 0 | 1 | 1/2 | A | 1/3 | 1/3 | 1/3 | 1/3 |
| В | 1 | 1 | 1/2 | 0 | В | 1/3 | 1/3 | 1/3 | 1/3 |
| A | 2/3 | 0 | 1/2 | 0 | A | 0 | 0 | 0 | 0 |
| A | 2/3 | 0 | 1 | 1/2 | A | 1/3 | 1/3 | 1/3 | 1/3 |
| | , | | | | | | | | |

2023/4/18

| Hider | Expected payoff | Choice probability | Expected payoff | Choice probability | Seeker | Expected payoff | Choice probability | Expected payoff | Choice probability |
|---------------------------|-----------------------|--------------------|-----------------|--------------------|------------------------------|-----------------|--------------------|-----------------|--------------------|
| <i>L0</i> (Pr. <i>r</i>) | Mor | re B | Les | sB- | $\frac{1}{L0(\text{Pr. }r)}$ | Mor | e B | Les | ss B - |
| A | _ | p/2 | _ | p/2 | A | _ | p/2 | _ | p/2 |
| В | _ | q | _ | q | В | _ | q | _ | q |
| A | _ | 1-p-q | _ | 1-p-q | A | _ | 1-p-q | _ | 1-p-q |
| A | _ | p/2 | _ | p/2 | A | _ | p/2 | _ | p/2 |
| L1 (Pr. s) | | | | | <i>L1</i> (Pr. s) | | | | |
| A | 1 - p/2 < 3/4 | 0 | 1 - p/2 < 3/4 | 0 | A | p/2 > 1/4 | 0 | p/2 > 1/4 | 1/2 |
| В | 1 - q < 3/4 | 0 | 1 - q < 3/4 | 0 | В | q > 1/4 | 1 | q > 1/4 | 0 |
| A | p + q > 3/4 | 1 | p + q > 3/4 | 1 | A | 1-p-q < 1/4 | 1 0 | 1-p-q < 1/4 | 1 0 |
| A | 1 - p/2 < 3/4 | 0 | 1 - p/2 < 3/4 | 0 | A | p/2 > 1/4 | 0 | p/2 > 1/4 | 1/2 |
| <i>L2</i> (Pr. <i>t</i>) | | | | | <i>L2</i> (Pr. <i>t</i>) | | | | |
| A A | 1 | 1/3 | 1/2 | 0 | A | 0 | 0 | 0 | 0 |
| В | 0 | 0 | 1 | 1/2 | В | 0 | 0 | 0 | 0 |
| A | 1 | 1/3 | 1 | 1/2 | A | 1 | 1 | 1 | 1 |
| A | 1 | 1/3 | 1/2 | 0 | A | 0 | 0 | 0 | 0 |
| <i>L3</i> (Pr. <i>u</i>) | | | | | <i>L3</i> (Pr. <i>u</i>) | | | | |
| A | 1 | 1/3 | 1 | 1/3 | A | 1/3 | 1/3 | 0 | 0 |
| В | 1 | 1/3 | 1 | 1/3 | В | 0 | 0 | 1/2 | 1/2 |
| A | 0 | 0 | 0 | 0 | A | 1/3 | 1/3 | 1/2 | 1/2 |
| A | 1 | 1/3 | 1 | 1/3 | A | 1/3 | 1/3 | U | 0 |
| <i>L4</i> (Pr. v) | | | _ | | <i>L4</i> (Pr. v) | | | | |
| A (11. V) | 2/3 | 0 | 1 | 1/2 | A A | 1/3 | 1/3 | 1/3 | 1/3 |
| В | 1 | 1 | 1/2 | 0 | B | 1/3 | 1/3 | 1/3 | 1/3 |
| A | 2/3 | 0 | 1/2 | 0 | A | 0 | 0 | 0 | 0 |
| A | 2/3 | 0 | 1 | 1/2 | A | 1/3 | 1/3 | 1/3 | 1/3 |
| J23/4/18 | 5 | | L | evei-k Ke | asoning | | Jose | on Tao-yi | vvang |

| Hider | Expected payoff | Choice probability | Expected payoff | Choice probability | Seeker | Expected payoff | Choice probability | Expected payoff | Choice probability |
|---------------------------|-----------------|--------------------|-----------------|--------------------|---------------------------------|-----------------|--------------------|-----------------|--------------------|
| <i>L0</i> (Pr. <i>r</i>) | - Mor | re B | Les | sB- | $\frac{1}{L0 (\text{Pr. } r)}$ | Mor | e B | Les | ss B - |
| A | _ | <i>p</i> /2 | _ | <i>p</i> /2 | A | _ | <i>p</i> /2 | _ | <i>p</i> /2 |
| В | _ | q | _ | q | В | _ | q | _ | q |
| A | _ | 1 - p - q | _ | 1 - p - q | A | _ | 1 - p - q | _ | 1 - p - q |
| A | _ | p/2 | _ | p/2 | A | _ | p/2 | _ | p/2 |
| L1 (Pr. s) | | | | | <i>L1</i> (Pr. s) | | | | |
| A | 1 - p/2 < 3/4 | 0 | 1 - p/2 < 3/4 | . 0 | A | p/2 > 1/4 | 0 | p/2 > 1/4 | 1/2 |
| В | 1 - q < 3/4 | 0 | 1 - q < 3/4 | 0 | В | q > 1/4 | 1 | q > 1/4 | 0 |
| A | p + q > 3/4 | 1 | p + q > 3/4 | 1 | A | 1-p-q < 1/4 | 0 | 1-p-q < 1/4 | 1 0 |
| A | 1 - p/2 < 3/4 | . 0 | 1 - p/2 < 3/4 | . 0 | A | p/2 > 1/4 | 0 | p/2 > 1/4 | 1/2 |
| <i>L2</i> (Pr. <i>t</i>) | | | | | <i>L2</i> (Pr. <i>t</i>) | | | | |
| A (11.1) | 1 | 1/3 | 1/2 | 0 | A | 0 | 0 | 0 | 0 |
| В | 0 | 0 | 1 | 1/2 | В | 0 | 0 | 0 | 0 |
| A | 1 | 1/3 | 1 | 1/2 | A | 1 | 1 | 1 | 1 |
| A | 1 | 1/3 | 1/2 | 0 | A | 0 | 0 | 0 | 0 |
| <i>L3</i> (Pr. <i>u</i>) | | | | | <i>L3</i> (Pr. <i>u</i>) | | | | |
| A | 1 | 1/3 | 1 | 1/3 | A | 1/3 | 1/3 | 0 | 0 |
| В | 1 | 1/3 | 1 | 1/3 | В | 0 | 0 | 1/2 | 1/2 |
| A | 0 | 0 | 0 | 0 | A | 1/3 | 1/3 | 1/2 | 1/2 |
| A | 1 | 1/3 | | 1/3 | A | 1/3 | 1/3 | 0 | 0 |
| <i>L4</i> (Pr. v) | | | | | <i>L4</i> (Pr. v) | | | | |
| A | 2/3 | 0 | 1 | 1/2 | A | 1/3 | 1/2 | 1/3 | 1/3 |
| В | 1 | 1 | 1/2 | 0 | В | 1/3 | 1/3 | 1/3 | 1/3 |
| A | 2/3 | 0 | 1/2 | 0 | A | 0 | > 0 | 0 | > 0 |
| A | 2/3 | 0 | 1 | 1/2 | A | 1/3 | 1/3 | 1/3 | 1/3 |
| 023/4/18 |) | | | evei-k Ke | | | Joseph | on Tao-Vi | VV at 19 |

Hide-and-Seek Game: Explain Stylized Facts

- Given **L0** playing (p/2, q, 1 p q, p/2),
 - ▶ *L1* Hiders choose central A (avoid *L0* Seekers)
 - ▶ L1 Seekers avoid central A (search for L0 Hiders)
- ▶ *L2* Hiders choose central A with prob. in [0,1]
- ▶ L2 Seekers choose central A for sure
- ▶ L3 Hiders avoid central A
- ▶ L3 Seekers choose central A w/ prob. in [0,1]
- ▶ L4 Hiders and Seekers both avoid central A

Hide-and-Seek Game: Explain Stylized Facts

- ▶ To reproduce the stylized facts, need
 - Heterogeneous Population (L0, L1, L2, L3, L4) = (r, s, t, u, v) with r=0, t & u large, s not too large
- Need s < (2t+u)/3 (More B), or

$$s < (t+u)/2 \text{ (Less B)}$$

• estimated r = 0, s=19%, t=32%, u=24%,

| Total | p < 2q | p > 2q | Total | p < 2q | p > 2q |
|-------|--|--|-------|--|--|
| A | $rp/2 + (1-\varepsilon)[t/3 + u/3] + (1-r)\varepsilon/4$ | $rp/2 + (1-\varepsilon)[u/3 + v/2] + (1-r)\varepsilon/4$ | A | $rp/2 + (1-\varepsilon)[u/3 + v/3] + (1-r)\varepsilon/4$ | $rp/2 + (1-\varepsilon)[s/2 + v/3] + (1-r)\varepsilon/4$ |
| В | $rq+(1-\varepsilon)[u/3+v] + (1-r)\varepsilon/4$ | $rq+(1-\varepsilon)[t/2+u/3] + (1-r)\varepsilon/4$ | В | $rq+(1-\varepsilon)[s+v/3] + (1-r)\varepsilon/4$ | $rq+(1-\varepsilon)[u/2+v/3] + (1-r)\varepsilon/4$ |
| A | $ r(1-p-q)+(1-\varepsilon)[s+t/3] + (1-r)\varepsilon/4 $ | $r(1-p-q)+(1-\varepsilon)[s+t/2] + (1-r)\varepsilon/4$ | A | $r(1-p-q)+(1-\varepsilon)[t+u/3]\\+(1-r)\varepsilon/4$ | $r(1-p-q)+(1-\varepsilon)[t+u/2]\\+(1-r)\varepsilon/4$ |
| A | $rp/2 + (1-\varepsilon)[t/3 + u/3] + (1-r)\varepsilon/4$ | $rp/2 + (1-\varepsilon)[u/3 + v/2] + (1-r)\varepsilon/4$ | A | $rp/2 + (1-\varepsilon)[u/3 + v/3] + (1-r)\varepsilon/4$ | $rp/2 + (1-\varepsilon)[s/2 + v/3] + (1-r)\varepsilon/4$ |

Hide-and-Seek: Out of Sample Prediction

- Estimate on one treatment and predict other five treatments
 - ▶ 30 Comparisons: 6 estimations, each predict 5
- ▶ This Level-k Model with symmetric L0 beats other models (LQRE, Nash + noise)
 - ▶ Mean Squared prediction Error (MSE) 18% lower
 - ▶ Better predictions in 20 of 30 comparisons

HS Level-k Model Ported to Joker Game

- ► Can Level-k thinking from the Hide-and-Seek Game predict results of other games?
 - ▶ Try O'Neill (1987)'s Joker Game

- Stylized Facts:
 - Aggregate Frequencies close MSE
 - Ace Effect (A chosen more often than 2 or 3);
 - Not captured by QRE

The Joker Game: O'Neill (1987)

| | Α | 2 | 3 | J | MSE | Actual | QRE | | |
|--------|-------|-------|-------|-------|-------------------------|--------|-------|--|--|
| Α | -5 | 5 | 5 | -5 | 0.2 | 0.221 | 0.213 | | |
| 2 | 5 | -5 | 5 | -5 | 0.2 | 0.215 | 0.213 | | |
| 3 | 5 | 5 | -5 | -5 | 0.2 | 0.203 | 0.213 | | |
| J | -5 | -5 | -5 | 5 | 0.4 | 0.362 | 0.360 | | |
| MSE | 0.2 | 0.2 | 0.2 | 0.4 | ▶ Actual fre | | | | |
| Actual | 0.226 | 0.179 | 0.169 | 0.426 | quite close • QRE bette | | | | |
| QRE | 0.191 | 0.191 | 0.191 | 0.427 | get the A | | | | |

- Actual frequencies are quite close to MSE
- QRE better, but cannot get the Ace effect

HS Level-k Model Ported to Joker Game

- ▶ Level-*k* model w/ symmetric *L0* (favor A&J)
- ▶ L0: (a, (1-a-j)/2, (1-a-j)/2, j), a, j>1/4
 - ▶ A and J, are face cards and end locations, are more salient than 2 and 3...
- ▶ Higher Lk type BR to L(k-1) (Table A3-A4)
- ▶ Challenge: To get the Ace Effect (without L0), need a population of almost all L4 or L3
 - ▶ This is an empirical question, but very unlikely

HS Level-k Model Ported to Joker Game

- Could there be no Ace Effect in the initial rounds of O'Neil's data?
 - ▶ The Level-k model predicts a Joker Effect instead!
- Crawford and Ireberri asked for O'Neil's data
 - And they found...
- Initial Choice Frequencies
 - (A, 2, 3, J) = (8%, 24%, 12%, 56%) for Player 1
 - (A, 2, 3, J) = (16%, 12%, 8%, 64%) for Player 2

Table 5. Comparison of the Leading Models in O'Neill's Game

Model

Observed frequencies

(25 Player 1s, 25 Player 2s)

Equilibrium without perturbations

Level-k with a role-symmetric

L0 that favors salience

Level-k with a role-symmetric

L0 that favors salience

Level-k with a role-symmetric

L0 that avoids salience

Level-k with a role-asymmetric L0

player is a seeker and avoids it for

that favors salience for locations

for which

locations for which player is a

hider

Parameter estimates

a > 1/4 and i > 1/4

3j - a < 1, a + 2j < 1

a > 1/4 and j > 1/4

3i - a < 1, a + 2i > 1

a < 1/4 and j < 1/4

 $a_1 < 1/4, j_1 > 1/4;$

 $a_{o} > 1/4, j_{o} < 1/4$

 $3j_1$ - a_1 < 1, a_1 + $2j_1$ < 1,

 $3a_{9} + j_{9} > 1$

Player

1

2

1

2

1

2

1

2

1

2

1

2

Α

0.0800

0.1600

0.2000

0.2000

0.0824

0.1640

0.0000

0.2720

0.4245

0.1670

0.1804

0.1804

Observed or predicted choice frequencies

2

0.2400

0.1200

0.2000

0.2000

0.1772

0.1640

0.2541

0.0824

0.1807

0.1807

0.2729

0.1804

3

0.1200

0.0800

0.2000

0.2000

0.1772

0.1640

0.2541

0.0824

0.1807

0.1807

0.2729

0.1804

0.5600

0.6400

0.4000

0.4000

0.5631

0.5081

0.4919

0.5631

0.2142

0.4717

0.2739

0.4589

MSE

0.0120

0.0200

0.0018

0.0066

0.0073

0.0050

0.0614

0.0105

0.0291

0.0117

Conclusion

- ▶ Limit of Strategic Thinking: 2-3 steps
- Theory (for initial responses)
- Level-k Types:
 - ▶ Stahl-Wilson (GEB 1995), CGCB (ECMA 2001)
 - Costa-Gomes and Crawford (AER 2006)
 - ▶ Ho and Su (MS 2013)
 - ▶ Chen, Huang and Wang (GEB 2018)
- Cognitive Hierarchy:
 - ▶ Camerer, Ho and Chong (QJE 2004)

Applications of Level-k Thinking

- ▶ *p* -Beauty Contest:
 - Costa-Gomes and Crawford (AER 2006)
 - ▶ Chen, Huang and Wang (GEB 2018)
- MSE:
 - ▶ Hide-and-Seek: Crawford and Iriberri (AER 2007)
 - ▶ LUPI: Ostling, Wang, Chou and Camerer (AEJmicro 2011)
- Auctions:
 - Overbidding: Crawford and Iriberri (AER 2007)
 - Repeated eBay Auctions: Wang (2006)

More Applications

- Coordination-Battle of the Sexes (Simple Market Entry Game):
 - Camerer, Ho and Chong (QJE 2004)
 - ▶ Crawford (2007)
- Pure Coordination Games:
 - Crawford, Gneezy and Rottenstreich (AER 2008)
- Pre-play Communication:
 - Crawford (AER 2003)
 - ▶ Ellingsen and Ostling (AER 2011)

More Applications

- Strategic Information Communication:
 - Crawford (AER 2003)
 - ▶ Cai and Wang (GEB 2006)
 - ▶ Kawagoe and Takizawa (GEB 2008)
 - ▶ Wang, Spezio and Camerer (AER 2010)
 - ▶ Brown, Leveno and Camerer (AEJmicro 2012)
 - ▶ Lai, Lim and Wang (GEB 2015)
 - ▶ Battaglini, Lai, Lim and Wang (APSR 2019)
 - ▶ Fong and Wang (FBE 2023)